

Memorandum from President Murdaugh

The District Board of Trustees of Tallahassee Community College 444 Appleyard Drive Tallahassee, FL 32304

The following meeting Agenda and items requiring approval by the District Board of Trustees is provided for your use at the Monday, May 18, 2020 Board Meeting.

The meeting will be held virtually (participant details will be provided to you prior to the meeting). The public may register to attend the meeting at https://www.tcc.fl.edu/bot-meeting/2020/may/

Should you have any questions, please contact me.

Sincerely,

Jim Murdaugh, Ph.D.

President

Agenda

District Board of Trustees Tallahassee Community College 444 Appleyard Drive Tallahassee, FL 32308

Monday, May 18, 2020

Business Meeting & Workshop - 2:30 PM

CALL TO ORDER

Moment of Silence

COMMENTS

- i. Board Chair
- ii. Board Members
- iii. President

APPROVAL OF MINUTES

1. April 2020 Meeting

Request Board approve minutes as presented.

UNFINISHED BUSINESS

NEW BUSINESS

Approval of Consent Agenda

The consent agenda format is an organization process for meetings that allow the governing board to focus their time and attention on action items that require more elaboration, information, and/or discussion. The intent of the consent agenda is to support efficiency and effectiveness of the meeting.

If a trustee has a question or plans to cast a negative vote regarding a specific recommendation, then the trustee/trustees need to acknowledge their intention to the Chair. This action item will be considered in the regular order of business as an individual action item.

Those action items that the trustees plan to approve without further question or discussion will remain on the consent agenda. Upon the final determination of the consent agenda, a motion, second to the motion, and unanimous approval of the Board of Trustees is needed to approve the action items. Upon approval of the consent agenda, the Board of Trustees will proceed with the remainder of the agenda.

- Attorney Invoice March
 - Authorize payment of invoices as presented.
- 3. Sponsored Programs Provider
 - Authorize funding for the awards and contracts as presented.
- Sponsored Programs Fiscal Agent
 - Authorize funding for the awards and contracts as presented.
- Human Resources Report
 - Approve the report as presented.

TCC Foundation

6. TCC Foundation UpdateNone required. Report provided for information only.

Administrative Services

- 7. 2019-2020 Equity Report UpdateApprove the 2019-2020 Equity Report as presented.
- 8. Construction Status ReportPresented as an information item only.
- 9. Fund Analysis AprilFor information only, no Board action required.

Information Technology

10. Information Technology Plan for 2020-21Approve the Information Technology Plan for FY 2020-21.

PUBLIC COMMENT

WORKSHOP

PRESIDENT'S REPORT

June 15, 2020 Location: Main Campus

ADJOURNMENT

Minutes District Board of Trustees Tallahassee Community College 444 Appleyard Drive Tallahassee, FL 32304

Virtual Meeting details are available at https://www.tcc.fl.edu/bot-meeting/2020/april/
April 20, 2020
Business Meeting – 2:30 PM

The April 2020 District Board of Trustees virtual meeting was called to order by Chair Lamb at approximately 2:30 p.m.

Members Present: Chair Lamb, Trustees Callaway, Grant, Kilpatrick, Messersmith, Moore and Pople

Absent: None **Via phone:** Not Applicable

Others Present: President Murdaugh, Candice Grause, Lenda Kling, Mike Robeck, Freddy Menendez, Tammy Kinsey, Ayanna Young, Greg Williams, Madeline Pumariega, Al Moran, Donmetrie Clark, Lei Wang, Travis Jordan, E.E. Eunice, Anthony Jones, Heather Mitchell, Brittany Barnett, Andrew Atterbury, Henry Coles, Charles Hash, Chip Singletary, Calandra Stringer, Renae Tolson, Jacque Parramore, Mahmoud Abdelhadi, Patricia Manning, Tracy Woodard, Summer Dusek, Barbara Wills, Mary Kornegay, Selina Starling, Don Herr, Alice Maxwell, Rob Hall, Amy Bradbury, Tina Workman, George Santora, Jessica Griffin, Josh Willoughby, Kim Moore, Christy Mantzanas, Lynn Hatter, Sheri Rowland, Bret Ingerman, Bill Spiers, Stephanie Solomon, Gary Smiekle, Craig Knox, Scott Balog, Bobby Jones, Kalynda Holton, and Nyla Davis

COMMENTS

- i. Board Chair Lamb asked everyone to stand for a moment of silence and the Pledge of Allegiance. He shared he was glad we were able to be here under the situation in our state and nation.
- ii. Board Members Trustee Moore thanked all faculty, administration and staff for the work being done. Trustee Kilpatrick said it is an honor to be associated with Tallahassee Community College (TCC) at this time. Trustee Callaway stated we have again kept the student first. Trustee Messersmith shared the ideas of how to keep the college operational never ceases to amaze him, conveying his congratulations.
- iii. President Murdaugh indicated he has never been prouder of this team than during this situation, indicating we are already talking about a new normal and what that will look like for TCC.

APPROVAL OF MINUTES

1. February 2020 Meeting

Request Board approve minutes as presented.

MOTION: Trustee Pople SECOND: Trustee Kilpatrick

Motion passed unanimously.

UNFINISHED BUSINESS

None

NEW BUSINESS

Approval of Consent Agenda

2. Attorney Invoice – January and February Authorize payment of invoices as presented.

April 20, 2020 Page **1** of **3**

3. Human Resources Report

Approve the report as presented.

4. Sponsored Programs – Provider

Authorize funding for the awards and contracts as presented.

Sponsored Programs – Fiscal Agent

Authorize funding for the awards and contracts as presented.

Architect Invoices

Authorize payment of architectural invoices as presented.

MOTION: Trustee Moore **SECOND:** Trustee Grant

Motion passed unanimously.

TCC Foundation

7. TCC Foundation Update

None required. Report provided for information only.

8. TCC Foundation – Gift Acceptance: 100 Laptops

Trustee Messersmith confirmed the computers will be usable in other places and for other things.

Accept gift as presented.

MOTION: Trustee Moore **SECOND:** Trustee Pople

Motion passed unanimously.

Academic Affairs

9. Tallahassee Community College and Gadsden Technical Institute Articulation Agreement

That the Board approve the articulation agreement with Gadsden Technical Institute.

MOTION: Trustee Messersmith **SECOND:** Trustee Grant

Motion passed unanimously.

10. Academic Curriculum Changes

Trustee Kilpatrick complimented the thoughtfulness put into the technology coursework, with Provost Pumariega confirming the industry certification is part of the coursework. Trustee Pople said the HIPAA training is very important for this community.

That the Board approves the recommendation for new programs, program changes, new courses, and course changes as attached.

MOTION: Trustee Messersmith **SECOND:** Trustee Callaway

Motion passed unanimously.

Administrative Services

11. Construction Manager Services – RFP 2020-03

Approve the recommended list of pre-qualified construction managers for the period of February 20, 2020 to February 19, 2021.

MOTION: Trustee Moore **SECOND:** Trustee Callaway

Motion passed unanimously.

12. Annual SREF Fire, Sanitation and Casualty Inspection

Trustee Callaway said this is the type of thing that really makes a college look good, thanking everyone for taking care of the little things.

April 20, 2020 Page **2** of **3**

Approve the annual SREF Fire, Sanitation and Casualty Inspection reports in accordance with Florida Statutes.

MOTION: Trustee Callaway **SECOND:** Trustee Pople

Motion passed unanimously.

13. Pre-qualification of General Contractors

Approve the amended amount authorized for pre-qualified general contractors to bid on projects between \$2,000,000 to \$5,000,000 million dollars, for the period of January 1, 2020 to December 31, 2020.

MOTION: Trustee Callaway **SECOND:** Trustee Moore

Motion passed unanimously.

14. Construction Status Report

Presented as an information item only.

15. Fund Analysis - March

For information only, no Board action required.

Trustee Pople asked if we expect a trend that will significantly impact our budget, with VP Wills indicating it may not have an impact until the next fiscal year.

PUBLIC COMMENT

None

PRESIDENT'S REPORT

President Murdaugh shared information on legislative funding, projected increased state sales tax revenues, significant state emergency fund, and the federal CARES money. Despite the good news, he stated we are expecting some additional cuts to the legislative budget and are currently projecting three (3) levels of reduced budgets – without any layoffs of current employees.

He said with the elimination of travel a month ago and some other cuts, we have already recognized savings. Trustee Moore thanked the President for finding budget cuts other than employees.

The Vice-Presidents and Director Eunice provided an overview of changes and activities occurring in their respective areas.

NEXT MEETING DATE

May 18, 2020 Location: Main Campus

ADJOURNMENT

Meeting adjourned at approximately 4:06 p.m.

Minutes approved at the regular meeting of the District Board of Trustees on May 18, 2020.

Eugene Lamb, Jr.
Chair
Jim Murdaugh, Ph.D.
President

April 20, 2020 Page **3** of **3**



MEMORANDUM

TO: Jim Murdaugh, Ph.D.

President

FROM: Barbara Wills, Ph.D.

Vice President for Administrative Services and Chief Business Officer

SUBJECT: Attorney Invoice - March

Item Description

Request for approval to pay invoice from Bryant Miller Olive, P.A. for legal services provided related to the collective bargaining process.

Overview and Background

The College engaged Bryant Miller Olive, P.A. for representation during the collective bargaining process.

Past Actions by the Board

The Board of Trustees approved the agreement for these services at the September 19, 2016 Board meeting.

Funding/Financial Implications

Funding is budgeted in Fund 1, the Current Unrestricted Fund. The current amount due is \$3,525.00.

Recommended Action

Authorize payment of invoices as presented.



Tallahassee Community College Barbara K. Wills, Chief Business Officer, Vice President for Administrative Services 444 Appleyard Drive Tallahassee, Florida 32304 Invoice Date: April 8, 2020
Invoice No. 71863
Client No. 25480.006

For professional services rendered in connection with Tallahassee Community College - Labor and Employment - UFF Bargaining

Purchase Order No. PO-010844

Statement of Legal Services

		Hours	
03/02/2020 JCC	Telephone conference with client (C. Grause) / librarians, funding issues	0.20	
03/02/2020 JCC	Review College wage proposal	0.50	
03/03/2020 JCC	Review tentative agreements	0.50	
03/03/2020 JCC	Update waiver issues	0.80	
03/04/2020 JCC	Analyze issues / discretionary wage adjustments	0.90	
03/05/2020 JCC	Travel to Tallahassee	3.00	No Charge
03/05/2020 JCC	Conference client and attend UFF negotiations	8.00	
03/06/2020 JCC	Travel to Miami	3.00	No Charge
03/12/2020 JCC	Telephone conference with client (C. Grause) / UFF bargaining	0.30	
03/17/2020 JCC	Analyze revised FRS rates	0.50	
03/17/2020 JCC	Analyze issues / permissibility of remote collective bargaining sessions	1.20	
03/19/2020 JCC	Analyze remote working issues	0.80	
03/20/2020 JCC	Telephone conference with client (C. Grause) / UFF negotiations	0.40	
	Current Services	14.10	\$3,525.00

Recapitulation

<u>Timekeeper</u>	<u>Hours</u>	<u>Rate</u>	<u>Total</u>
James C. Crosland	14.10	\$250.00	\$3,525.00

	Invoice Date:	April 08, 2020
Tallahassee Community College	Invoice No.	71863
	Client No.	25480.006

Expenses Incurred

Travel expenses	483.80
Thru 03/31/2020	\$483.80
Total Current Work	\$4,008.80
Previous Balance Due	\$4,787.00
Balance Due	\$8,795.80

Please Reference Client Number On Checks And Wire Transfers

Mail Checks to: 101 North Monroe Street, Suite 900 Tallahassee, FL 32301 850-222-8611 FEIN 59-1315801

Send wire transfers to Capital City Bank, ABA #063100688 for credit to Bryant Miller Olive, Account #2132834901 Thank you for your business



Expense Report 2020

FEB 1 0 2020

Employee Name: Jar		A STATE OF THE STA	topolitical III.			: 03/05/20-	O bestelling sometime	
Destination: Tallahass			STREET, GREEKE				barg	aining
Client #: 25480.00)6 Client N	Name: Tall	ah	assee Comm	nunity	College		
Description of Expendit	ure Amount t	o be Reimbui	rsed	Notes: Top portion for				
Air Fare	\$483.80	/		complete top portion of form and show splits on bottom portion.				
Car Rental				Tape receipts to a shee				
Gas				writing on thermal parattending meal. Mail for				
Hotel Charges						Total Expenses		
Hotel Meals								
Direct Charges Hotels				Travel Total:		\$483.80		
Mileage .575 Mile		Total: \$0.00		Meals Total:		\$0.00		
Meals*				Total Due to Emp	lovee.	\$483.80		
Parking				Total Due to Linp	, ioyeei	ψ403,00		
Taxi				Total Billable to	Client:	\$483.80		
Tips				Description of Miscella	neous Ite	ems:	and the same of th	
Tolls								
Miscellaneous:	To the second second				11.00 E. DELIN	NIONES PERSONAL PROPERTY.		
		Mul	T THE STREET	Client Expense Se	The state of the s			
Client Number	Client #:		Clie	nt #:	Client #:		Client	#:
Destination/Reason for Travel								E
Description of Expenditure	Amount to be	Reimbursed	Am	ount to be Reimbursed	Amount	t to be Reimbursed	Amou	nt to be Reimbursed
Air Fare	711							72
Car Rental								
Gas								
Hotel Charges								
Hotel Meals								
Direct Charges Hotels								
Mileage .575 Mile	Total	: \$0.00		Total: \$0.00		Total: \$0.00		Total: \$0.00
Meals*								
Parking								
Taxi								
Tips								
Tolls								
Miscellaneous								
Travel Total:	\$0.00		\$0.0	00	\$0.00		\$0.00	
Meals Total:	\$0.00		\$0.0	00	\$0.00		\$0.00	
Total Due to Each Client	\$0.00		\$0.0	00	\$0.00		\$0.00	
Total Client Expenses:	\$0.00	Prepared	by: [Betty Ramirez	Clial	Llore to C	uhm!	t by Email
Total Due to Employees	\$0.00	Date: 2/4	/20		Cilci	K Here to S	ווווטג	L Dy LIIIali

AmericanAirlines*

AA RECORD LOCATOR: AQSTQM





Get your boarding pass faster! Scan this barcode at any
American Airlines Self-Service

Miami to TallahassAdult

Thursday March 5, 2020 - Friday March 6, 2020

AA Record Locator

Reservation Name

AQSTQM

MIA/TLH

Your record locator is your reservation confirmation number and will be needed to retrieve or reference your reservation.

Status: Ticketed Feb 03, 2020

Total Paid:

\$483.80 USD

Flight

Depart

Arrive

American Airlines

3663

Operated by Envoy Air As American Eagle

Miami (MIA)

March 5, 2020 08:35 AM Travel Time: 1 h 35 m Class: Economy

Seat: 13A

Depart

Tallahassee (TLH)

March 5, 2020 10:10 AM

Booking Code: N

Plane Type: ER4

AAdvantage® Benefits

Preferred Seats

Fare Amount

1 × \$423.26 USD

Adult

\$0.00 USD

\$423.26 USD

Priority AccessSM

\$0.00 USD

Same-Day Standby

\$0.00 USD

American Airlines

3663 Operated by Envoy Air As American Eagle

Flight

Tallahassee (TLH)

March 6, 2020 10:35 AM

Travel Time: 1 h 20 m Class: Economy

Seat: 5A

Miami (MIA)

Arrive

March 6, 2020 11:55 AM

Booking Code: L

Plane Type: ER4

Taxes & Carrier-Imposed Fees

Taxes

\$60.54 USD

Carrier-Imposed Fees

\$0.00 USD

Flight Subtotal

\$483.80 USD

Receipt

PASSENGER	TICKET NUMBER	FREQUENT FLYER NUMBER	FARE	Tax/Fee/Charge	TICKET TOTAL
CROSLAND, JAMES	0012113206612	MYD7334	\$423.26 USD	60.54	483.80
Payment Type:	AMERICAN EXPRESS *****5007			Total	\$483.80 USD

Endorsements/Restrictions

CXL BY FLT TIME OR NOVALUE/NONREF/SVCCHGPLUSFAREDIF/

Terms and conditions:

If you've already begun travel, this receipt may only show portions of your trip not flown.

If your ticket involves travel outside the U.S., Canada, U.S. Virgin Islands or Puerto Rico and has been reissued, your ticket total may not include all taxes. Please contact Reservations for the correct total.

A summary of all the terms and conditions that apply to your travel are available on aa.com/conditionsofcarriage.



MEMORANDUM

TO: Jim Murdaugh, Ph.D.

President

FROM: Barbara Wills, Ph.D.

Vice President for Administrative Services and Chief Business Officer

SUBJECT: Sponsored Programs – Provider

Item Description

This item requests that the Board approve the receipt of funding for the listed projects.

Overview and Background

The following are recommended for approval.

I. Receipt, Amendment, Extension of Resources

Florida Department of Education - Troops to Teachers - Amendment 4

This amendment provides a no-cost extension through May 14, 2020. The amount of the budget remains \$469,657.84 and there is no impact on the deliverables of the grant.

<u>Florida Department of Education – Perkins V – TCC – Director of Career and Technical Education Outreach and Recruitment</u>

This project supports a position to develop a comprehensive, integrated recruitment campaign for the state's Perkins supported career and technical education programs and courses, The amount of this award is \$40,000 with an indirect cost rate of 5%. The funding period is from 4/1/2020 through 6/30/2020.

<u>US Department of Education – Higher Education Emergency Relief Fund – Student Aid</u> The Higher Education Emergency Relief Fund is authorized through the CARES Act, and provides emergency financial aid grants to students for expenses to the disruption of campus operations due to coronavirus. The amount of the award is \$3,881,792.00. The funding period is through 4/12/2021.

<u>US Department of Education – Higher Education Emergency Relief Fund – Institutional Aid</u> The Higher Education Emergency Relief Fund is authorized through the CARES Act, and provides funding to cover costs associated with significant changes to the delivery of instruction due to the coronavirus. The amount of the award is \$3,881,792.00. The funding period is through 4/20/2021.

II. Commitments, Expenditures, Contracts for Service

None

Past Actions by the Board

Florida Department of Education – Troops to Teachers Amendment 2 & 3 Prior Amendments approved at the April 2020 Board of Trustees meeting.

Funding/ Financial Implications

The above projects are established in Fund 2, Restricted Accounts.

Recommended Action

Authorize funding for the awards and contracts as presented.



MEMORANDUM

TO: Jim Murdaugh, Ph.D.

President

FROM: Barbara Wills, Ph.D.

Vice President for Administrative Services and Chief Business Officer

SUBJECT: Sponsored Programs – Fiscal Agent

Item Description

This item requests that the Board approve the receipt of funding for the listed projects.

Overview and Background

The following are recommended for approval.

I. Receipt, Amendment, Extension of Resources

<u>Florida Department of Education – Holocaust Education Task Force FY19-20 – Amendment 3 & 4</u>

These amendments provide professional services for Board planning and Bylaws revision related to the Holocaust Education Task Force, and extends the current grant period through 9/1/2020. The contract amount remains \$92,857.89, and there is no impact on the deliverables of the grant.

<u>Florida Department of State, Division of Cultural Affairs – Word of South Festival – Amendment 1</u>

This amendment adjusts the budget provide for marketing of the Word of South Festival as the event was cancelled. The contract amount remains \$36,573.00. The deliverables are adjusted to align with the budget and marketing plan.

<u>Florida Department of Transportation – Florida Traffic Safety Fiscal Assistant – Amendment 1</u>

This amendment provides increased salary to comply with federal. The amount of the budget increased by \$5,000 for a total of \$55,000. There is no impact on the deliverables of the grant.

II. Commitments, Expenditures, Contracts for Service None at this time.

Past Actions by the Board

Florida Department of Education – Holocaust Education Task Force FY19-20 Amendments 1 and 2 were approved at the April 2020 Board of Trustees meeting.

Florida Department of State, Division of Cultural Affairs – Word of South Festival Initial award was approved at the September 2019 Board of Trustees meeting.

<u>Florida Department of Transportation – Florida Traffic Safety Fiscal Assistant Program</u> Initial award was approved at the November 2019 Board of Trustees meeting.

Funding/Financial Implications

The above projects are established in Fund 2, Restricted Accounts

Recommended Action

Authorize funding for the awards and contracts as presented.



MEMORANDUM

TO: Jim Murdaugh, Ph.D.

President

FROM: Barbara Wills, Ph.D.

Vice President for Administrative Services and Chief Business Officer

SUBJECT: Human Resources Report

Item Description

This item request Board approval for personnel actions.

Overview and Background

Pursuant to College Policy 04-06 and 04-17, the College brings forth a request to approve appointments, separations and outside employment.

Past Actions by the Board

Personnel actions are taken to the District Board of Trustees monthly. The Board has not addressed this item previously.

Funding/Financial Implications

This item is funded by the 2019-2020 Operating Budget.

Recommended Action

Approve the report as presented.

Name		Department	Effective Date	
Jennifer Russell	Director of Nursing Programs	Health Care Professions	April 6, 2020	
inal Appaintments Class	sified Staff			
<u>jinal Appointments - Class</u> Name	Position	Department	Effective Date	
Brittany Barnett	Digital Communications Specialist	Marketing and Communications	April 1, 2020	
Shacarra Sigler	Budget Coordinator	Sponsored Programs and Financial Planning	April 6, 2020	
David Esher	Maintenance Technician II	Facilities	April 0, 2020 April 20, 2020	
David Estier	- Maintenance recimicann	i donnes	April 20, 2020	
inal Appointments - Facu				
Name	Position	Department	Effective Date	
None to Report				
inal Appointments - Cont	tracts & Grants			
Name	Position	Department	Effective Date	
Tatianna Moore	Human Resources Specialist II	Human Resources	March 30, 2020	
Alexandra Johnson	Project Manager	DOE Test Development Center	April 1, 2020	
Kerrie Morris	Career Development Specialist	Compass 100 DOC Santa Rosa C.I.	April 1, 2020	
Nyama Williams	College Success Coach	Talent Search	April 1, 2020	
Candice Mills	Career Development Specialist	Compass 100 DOC Gulf C.I.	April 10, 2020	
None to Report				
	Employees)	**************************************	***************************************	
p Retiree Participants (All Name	Employees)	Department	Enrollment Date	End Period
p Retiree Participants (All		Department	Enrollment Date	End Period
o Retiree Participants (All Name None to Report		Department	Enrollment Date	End Period
o Retiree Participants (All Name None to Report arations (All Employees)			Enrollment Date Effective Date	
o Retiree Participants (All Name None to Report arations (All Employees) Name	Position	Department Department Transitional Studies		
o Retiree Participants (All Name None to Report arations (All Employees) Name Chris McNally	Position	Department Transitional Studies	Effective Date	Separation Type
o Retiree Participants (All Name None to Report arations (All Employees) Name Chris McNally Meri Culp	Position Position Developmental Math Faculty	Department	Effective Date March 31, 2020	Separation Type Retired
o Retiree Participants (All Name None to Report arations (All Employees) Name Chris McNally Meri Culp Carolyn Marshall	Position Position Developmental Math Faculty English Faculty	Department Transitional Studies Communications and Humanities	Effective Date March 31, 2020 March 31, 2020	Separation Type Retired Retired
o Retiree Participants (All Name	Position Position Developmental Math Faculty English Faculty Custodial Worker	Department Transitional Studies Communications and Humanities Facilities	Effective Date March 31, 2020 March 31, 2020 April 9, 2020	Separation Type Retired Retired Resigned
p Retiree Participants (All Name None to Report arations (All Employees) Name Chris McNally Meri Culp Carolyn Marshall Paula Capps	Position Position Developmental Math Faculty English Faculty Custodial Worker Career Development Specialist Instructional Designer Learning Commons Specialist	Department Transitional Studies Communications and Humanities Facilities Grant Compass 100 DOC Gulf C.I. TCC Online Distance Learning Learning Commons	Effective Date March 31, 2020 March 31, 2020 April 9, 2020 April 9, 2020 April 10, 2020 April 17, 2020	Separation Type Retired Retired Resigned Resigned
o Retiree Participants (All Name None to Report arations (All Employees) Name Chris McNally Meri Culp Carolyn Marshall Paula Capps Kelli Longfellow Jabari Powell	Position Position Developmental Math Faculty English Faculty Custodial Worker Career Development Specialist Instructional Designer	Department Transitional Studies Communications and Humanities Facilities Grant Compass 100 DOC Gulf C.I. TCC Online Distance Learning	Effective Date March 31, 2020 March 31, 2020 April 9, 2020 April 9, 2020 April 10, 2020	Separation Type Retired Retired Resigned Resigned Resigned Resigned
o Retiree Participants (All Name None to Report arations (All Employees) Name Chris McNally Meri Culp Carolyn Marshall Paula Capps Kelli Longfellow Jabari Powell Jennifer Thompson	Position Position Developmental Math Faculty English Faculty Custodial Worker Career Development Specialist Instructional Designer Learning Commons Specialist	Department Transitional Studies Communications and Humanities Facilities Grant Compass 100 DOC Gulf C.I. TCC Online Distance Learning Learning Commons	Effective Date March 31, 2020 March 31, 2020 April 9, 2020 April 9, 2020 April 10, 2020 April 17, 2020	Separation Type Retired Retired Resigned Resigned Resigned Resigned Resigned Resigned
p Retiree Participants (All Name None to Report arations (All Employees) Name Chris McNally Meri Culp Carolyn Marshall Paula Capps Kelli Longfellow Jabari Powell Jennifer Thompson Derek Hemenway	Position Developmental Math Faculty English Faculty Custodial Worker Career Development Specialist Instructional Designer Learning Commons Specialist Workforce Development Specialist Business Analyst	Department Transitional Studies Communications and Humanities Facilities Grant Compass 100 DOC Gulf C.I. TCC Online Distance Learning Learning Commons Workforce Development	Effective Date March 31, 2020 March 31, 2020 April 9, 2020 April 9, 2020 April 10, 2020 April 17, 2020 April 17, 2020 April 23, 2020	Separation Type Retired Retired Resigned Resigned Resigned Resigned Resigned Resigned Resigned
p Retiree Participants (All Name None to Report arations (All Employees) Name Chris McNally Meri Culp Carolyn Marshall Paula Capps Kelli Longfellow Jabari Powell Jennifer Thompson	Position Developmental Math Faculty English Faculty Custodial Worker Career Development Specialist Instructional Designer Learning Commons Specialist Workforce Development Specialist Business Analyst	Department Transitional Studies Communications and Humanities Facilities Grant Compass 100 DOC Gulf C.I. TCC Online Distance Learning Learning Commons Workforce Development	Effective Date March 31, 2020 March 31, 2020 April 9, 2020 April 9, 2020 April 10, 2020 April 17, 2020 April 17, 2020 April 23, 2020	Separation Type Retired Retired Resigned Resigned Resigned Resigned Resigned Resigned Resigned
p Retiree Participants (All Name None to Report arations (All Employees) Name Chris McNally Meri Culp Carolyn Marshall Paula Capps Kelli Longfellow Jabari Powell Jennifer Thompson Derek Hemenway side Employment Request	Position Developmental Math Faculty English Faculty Custodial Worker Career Development Specialist Instructional Designer Learning Commons Specialist Workforce Development Specialist Business Analyst (St. (All Employees)	Department Transitional Studies Communications and Humanities Facilities Grant Compass 100 DOC Gulf C.I. TCC Online Distance Learning Learning Commons Workforce Development Student Affairs	Effective Date March 31, 2020 March 31, 2020 April 9, 2020 April 9, 2020 April 10, 2020 April 17, 2020 April 23, 2020 April 24, 2020	Separation Type Retired Retired Resigned Resigned Resigned Resigned Resigned Resigned Resigned



MEMORANDUM

TO: Jim Murdaugh, Ph.D.

President

FROM: Heather Mitchell

Vice President for Institutional Advancement and Executive Director of the TCC

Foundation

SUBJECT: TCC Foundation Update

Item Description

The following is an update of the events planned and initiatives & activities undertaken by the TCC Foundation.

Overview and Background

Attached is a report of funds raised by the TCC Foundation to date for the current fiscal year. The report includes a summary of total funds received, giving summary by designated area, number of donors and number of gifts.

Past Actions by the Board

The District Board of Trustees receives a Foundation update at every Board Meeting.

Funding/ Financial Implications

There are no Funding/Financial implications arising from this standard monthly report.

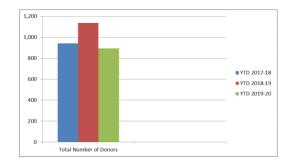
Recommended Action

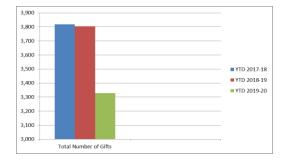
None required. Report provided for information only.

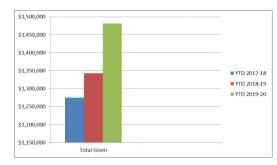
TCC Foundation - Financial Update FY 19/20 <u>July - April</u>

		YTD 17/18	YTD 18/19	YTD 19/20
	Total Received	\$1,275,148	\$1,342,783	\$1,481,753
	Scholarship amount	\$511,291	\$406,475	\$554,091
TCC Foundation	Program support amount	\$471,722	\$590,925	\$509,714
	Facility support amount	\$165,770	\$197,440	\$267,265
	Unrestricted support amount	\$126,365	\$147,943	\$150,683
	Number of Donors	941	1,137	894
	Number of Gifts	3,818	3,804	3,328
	Net assets of the TCC Foundation	\$17,386,916	\$17,898,303	\$18,518,749

TCC Foundation		YTD 17/18	YTD 18/19	YTD 19/20
	Cash	\$1,248,598	\$1,236,844	\$1,449,753
	Gift in Kind	\$26,550	\$105,939	\$32,000
	Planned Gifts	\$0	\$0	\$55,000
	Total Raised - Pledges Received	\$21,500	\$131,290	\$112,532
	Grants Received			31 grants total \$6,570,238
	Grants Applied For			35 grants total \$34,392,197
	Pledges Expected by 6/30/2020			\$475,380









MEMORANDUM

TO: Jim Murdaugh, Ph.D.

President

FROM: Barbara Wills, Ph.D.

Vice President for Administrative Services and Chief Business Officer

SUBJECT: 2019-2020 Equity Report Update

Item Description

Tallahassee Community College submits an annual Equity Report to the state to update and provide a status of the College's Educational Equity Plan which documents efforts to comply with state and federal civil rights laws related to nondiscrimination and equal access to postsecondary education and employment.

Overview and Background

Each year Tallahassee Community College is required to submit an annual Equity Report Update to the Florida Department of Education. This equity report contains the status of the College's policies and procedures related to equity, and their resulting effects and outcomes. The Division of Administrative Services coordinates the completion of the annual equity report but has the support of the Division of Academic Affairs, Students Affairs, Institutional Effectiveness, and the TCC Athletics Department. This year, the Annual Equity Report was due to the State of Florida on May 1, 2020, and at the direction of the Florida College System was submitted without signature as follows; "while the report must be submitted by May 1, 2020, DFC will accept signature pages signifying district board of trustees' approval after the May 1, 2020 deadline."

Funding/ Financial Implications

N/A.

Past Actions by the Board

TCC's Annual Equity Report for 2018-2019 was approved by this Board on June 16, 2019.

Recommended Action

Approve the 2019-2020 Equity Report as presented.

Tallahassee Community College 2019-2020 Equity Update Executive Summary

Tallahassee Community College (TCC or the College) submits an equity update report to the State of Florida each year. The 2019-2020 Annual Equity Update will be adopted by the Board of Trustees on May 18, 2020, having been signed by the Board Chair and the College's President. This report provides updates on the College's efforts to comply with Florida Statues related to nondiscrimination and equal access to postsecondary education and employment. Updates, observations and planned strategies are addressed for the following equity categories: (1) Employment Equity, (2) Student Participation, and (3) Gender Equity in Athletics. The Florida Department of Education (FLDOE) provided three years of data (2016-2017, 2017-2018 and 2018-2019) for each area. All racial/ethnic category labels reported here are those supplied by FLDOE. This summary highlights findings and strategies from the report.

Employment Equity

Following the Department of Education, Florida College System guidance the College initiated new goals in 2016-2017 for reporting Executive/Administrative/Managerial (EAM) Staff, Instructional Staff, and Instructional Staff with Continuing Contract representation utilizing the College's student population as its benchmark rather than the U.S. Census as was done in previous years.

Executive/Administrative/Managerial (EAM) Staff:

The College met its goals for all EAM categories by coming within ten percentage points of the student population. In addition, for the first time in its history of submitting the Annual Equity Update the College achieved representation in all EAM categories.

Instructional Staff:

The College met its goals for all Full-Time Instructional Staff categories by coming within ten percentage points of the student population.

Instructional Staff with Continuing Contract:

The College met its goals for all Full-Time Instructional Staff with Continuing Contract categories by coming within ten percentage points of the student population.

Employment Equity Goal:

The College's 2020 goal is to continue to have all employment categories reflect employment demographics within 10% of the College's student body population. The College will continue to focus on hiring strategies and recruitment efforts that target underrepresented populations as compared to our student population.

Student Participation

Three areas of "student participation" are addressed in the report: Enrollments, Completions, and Success in Targeted Programs. Findings and strategies are listed below by area:

Enrollments

TCC experienced declines in 2018-2019 for both overall (-2%) and FTIC (-5%) enrollments that have impacted our ability to meet student enrollment goals. We did experience a slight increase in FTIC black females but in most categories, numbers remained flat or slightly down. We continue to evaluate our recruitment and enrollment processes looking for stop-gaps in processes that can be addressed, have launched an online virtual tour for prospects from out of district, and offer a TCC Preview Day for local high school students. As stated last year, we continue to expand our dual enrollment outreach specifically to high schools in the 32304 Zip code, and marketing and recruitment strategies focused on

TCC2FSU and TCC2FAMU. We continued the use of texting and chat through our Enrollment Call Center and expanded the College's out-of-the-classroom non-academic supports. We also continue to support our Take Stock In Children and Talent Search programs.

Race:

The College did not meet its goal to reduce the enrollment percentage gap between Black Male FTIC as a percentage of total FTIC Enrollment, or Black Male FTIC and Black Male Total Enrollment, as both of these categories remained flat from 2017-2018 to 2018-2019. However, the gap between Black and White Female Total Enrollment and Black and White Total Enrollment decreased from the previous year by 1.3% and .8%, respectively. Positive movement was also seen in the category of Black and White Female FTIC; Black Female FTIC surpassed White Female FTIC Enrollment by 3.3%. The enrollment percentage gap between Hispanic and White Total Enrollment has continually decreased; most recently by .3%.

Gender:

The College enrollment percentage gap of Male Total Enrollment compared to Female Total Enrollment, and Black Male Total Enrollment compared to Black Female Total Enrollment increased by .8% and 1.1%, respectively. No disproportionate enrollment rates were identified when enrollments of Hispanic Males were compared to enrollment of Hispanic Females, and no disproportionate enrollment rates were identified when enrollment of White Males were compared to enrollment of White Females.

Methods and Strategies:

1. In adopting the College's new strategic plan (2019-2023), equity, specifically closing equity achievement gaps, was identified as our top priority. As we disaggregated data, we found two equity challenges that the college is working to address: (a) Gaps in completion rate and (b) Low college enrollment and high failure rates of students at our closest (and majority/minority) high school. 2. TCC has invested in a Summer Bridge program (Eagles RISE Academy) to identify areas in which under-prepared students tend to struggle and then strengthens college readiness for these students who are transitioning to college from some of our most vulnerable high schools. This program provides students a jump start on building academic skills, especially in English and Math. It also provides students the opportunity to become acquainted with college resources and expectations, while enabling interaction with faculty and staff. Students participate in a learning community model where select classes are clustered along with a math immersion class and student engagement seminars. 3. Student onboarding practices have been realigned to help ensure a more seamless transition to college, with the new student orientation serving as a critical component in building strong and effective early connections. Participation in the college orientation program is the initial step of connecting students to advisers and helping them feel that they authentically belong and are supported as they start their college career. We focused our efforts to maximize our time with students to inform them of first-year programs, academic advising, learning support and charting their path to success at the college. In addition, we identified social and personal development services which meet the needs of students, such as mental health counseling services. 4. We have prioritized our partnerships with K- 12 by expanding dual enrollment opportunities, by supporting a mentoring program at our middle schools and by connecting our college faculty to high school faculty. Those strategies have been impactful and led to a 33 percent growth in dual enrollment over the past two years. 5. The College partnered with the Florida College Access Network to become the Local College Access Network (LCAN). LCANs are community-based bodies made up of representatives from K-12, higher education, nonprofits, local government, business and economic development, and philanthropic organizations. These collaborative networks are committed to increasing college and career readiness, access, and attainment rates.

Completions

Completion is defined as the percentage of annual graduates represented by students in each racial/ethnic and gender category.

Race:

The College met its goal for Black students completing A.A. degrees and certificate programs by increasing the percentage of completion from the prior year by 1.8% and 7.9%, respectively. In addition, the completion percentage gap between Black and White students in A.A. degree and certificate programs decreased from the previous year by 4.2% and 14.8%, respectively. Black Females completing A.A. degrees increased by 2%, and Black Females completing certificate programs increased by 4.5%. However, Black Males completing A.S. degrees decreased by .4%. The College will continue to focus its efforts on increasing the percentage of Black students who complete A.A. degrees, A.S. degrees and certificate programs.

Gender:

The completion percentages for Females increased across the three award types (A.A., A.S., certificates); A.A. degrees, A.S degrees, and certificate programs increased for this population from the previous year by 2.7%, 2.5% and 1%, respectively. There are still disproportionate completion rates when comparing Black Male and Female completion rates for A.S. degrees, and White Male and Female completion rates for both A.S. degrees and certificate programs; the College will continue to focus in these areas.

Methods and Strategies:

While the College has not achieved all goals, we have seen success in increasing the number of black students earning Associate in Arts degrees and certificates. We continued our work with mapping out academic pathways, strengthened our transfer support programs, and ensured students earned the certificates that were embedded into the A.S. programs.

1. Understanding that student pathways are personal and must be based on a student's strengths, interests, and values, the College launched the SuperStrong Assessment during orientation to help students make informed career decisions. Together, students and advisors determine the student's schedule and create a holistic support plan for a successful year. 2. Framed through the lens of our equity data, over 170 faculty and staff participated in design thinking sessions to address the question of "How might TCC redesign its student experience through an innovative model that removes barriers for all students to be successful?" Various sessions produced a list of campus-wide barriers and identified high impact strategies to address barriers. Through our CCSSE and SENSE data we gained an awareness that while we offer students a multitude of services, they did not see the relationship of those to their individual experience. This led to a strategy aligned to the strategic plan to redesign our student services model through the lens of students and to deepen the integration of those services. The redesigned model is founded on the principles of Connections, Academics, Resources, and Engagement. 3. Together with Flagler College's leadership, we have re-energized the partnership to align programming with in-demand professions across the state of Florida, while working to remove barriers to access for our students. To address the state's growing teaching shortage, leadership from both institutions worked to establish a 2+2 articulation agreement in Education at a cost of under \$10,000. Nursing, another in-demand career, is facing a state shortage that will create a need for more than 14,000 Registered Nurses (RN). In response, TCC developed a Bachelor of Science in Nursing (BSN) program in 2016. TCC established an articulation agreement with Lively Technical College to provide a bridge for its licensed practical nursing graduates into our BSN program. 4. We also launched Math Champions, a tutoring and intensive support program. The student-tutors are embedded in the developmental math courses as peer mentors and work with students during class time to provide one-on-one support. 5. We are expanding our

out-of-the-classroom support through such services as Talon's Market (TCC's free food pantry) and FarmShare. In addition to providing mental health counseling, we have also hired a case manager to work with students whose basic needs are impacting student success.

Success in Targeted Programs

The College offers several programs that are geared towards increasing participation of students in programs and courses in which students have been traditionally underrepresented, including, but not limited to, mathematics, science, computer technology, electronics, communications technology, engineering and career education, as required under §1000.05, F.S. The programs include: Florida Georgia Louis Stokes Alliance for Minority Participation (FGLSAMP), Sister 2 Sister, and Black Male Achievers. Each program provides strategies to increase participation for underrepresented students and is outlined in detail in the 2019-2020 Equity Report.

Gender Equity in Athletics

The College continues its commitment to provide equal opportunities to its male and female student-athletes. Eight sports are currently offered: men's and women's basketball, baseball, softball, men's and women's cross country, and men's and women's track (indoor and outdoor). Volleyball is still under consideration.

The College did not meet its goal for gender equity in athletics for 2018-2019. There were seven females (three softball, four cross country) who had originally agreed to participate in the College's programs, but did not follow through with their commitment. Had these individuals been part of the report, our participation numbers would have only been off by 0.5%.

All participants, regardless of gender, have access to comparable scholarships and like resources and facilities, in all aspects: housing, travel accommodations, coaches, support staff, and equipment and supplies. Academic support resources are also available to participants from all teams.

Tallahassee Community College

College Annual Equity Update 2019-2020

Template for Submission

Deadline: May 1, 2020

Submission Information

Equity Officer: Renae Tolson Email: tolsonr@tcc.fl.edu Phone: 850-201-6074 Date: April 27,2020





Division of Florida Colleges 325 W. Gaines Street, Suite 1244 Tallahassee, Florida 32399-0400 FCSInfo@fldoe.org 850-245-0407





Contents

General Information and Applicable Laws for Reporting	2
Part I. Description of Plan Development	3
Part II. Policies and Procedures that Prohibit Discrimination	3
Part III. College Employment Equity Accountability Plan	6
Part IV. Strategies to Overcome Underrepresentation of Students	14
Part V. Substitution Waivers for Admissions and	2 3
Course Substitutions for Eligible Students with DisabilitiesError! Bo	okmark not defined
Part VI. Gender Equity in Athletics	26
Part VII. Signature Page	20





General Information and Applicable Laws for Reporting

The purpose of the College Annual Equity Update is to provide updates on efforts to comply with Florida Statutes related to nondiscrimination and equal access to postsecondary education and employment in Florida College System (FCS) institutions. The following Florida Statutes (F.S.) and implementing State Board of Education rules in the Florida Administrative Code (F.A.C.) have specific requirements for the annual update.

- Section 1000.05, F.S., the "Florida Educational Equity Act"
- Section 1012.86, F.S., Florida College System institution employment equity accountability program
- Section 1006.71, F.S., Gender equity in intercollegiate athletics
- Implementing Rule 6A-10.041, F.A.C., Substitution for Requirements for Eligible Students with Disabilities at Florida Colleges and Postsecondary Career Centers
- Implementing Rules 6A-19.001 6A-19.010, F.A.C., related to educational equity

The Division of Florida Colleges (DFC) continues to provide certified data in Excel format on the areas of measurement required by statute and rule. Additionally, tables have been created and embedded in the template for setting goals and reflecting goal achievement. DFC encourages each college to devote attention to the development of effective methods and strategies for any areas of improvement identified in analyses.

Submission of the College Annual Equity Update is due to the Florida Department of Education, Division of Florida Colleges by May 1, 2020. The update should be submitted by email to FCSInfo@fldoe.org.

Colleges must submit this equity template in Word format. PDFs of the report template will not be accepted. Colleges may attach additional documents in PDF or Word format as appendices. Note: while the report must be submitted by May 1, 2020, DFC will accept signature pages signifying district board of trustees' approval after the May 1, 2020, deadline, if the college indicates the equity report approval is scheduled for its next district board of trustees meeting.

DFC conducts reviews of annual college equity update reports pursuant to Rule 6A-19.010, F.A.C., implementing the Florida Educational Equity Act. The goals are to provide feedback for future updates, monitor efforts by the college to increase diversity in student participation and employment and meet requirements of Florida Statutes, including, but not limited to, the Florida Educational Equity Act and sections 1000.05, 1012.86 and 1006.71, F.S.

The review includes an assessment of the college's methods and strategies established to achieve goals and timelines addressing areas of underrepresentation of minorities in its academic programs, activities and employment. The review also includes an evaluation of submitted policies and procedures for compliance with state and federal civil rights laws prohibiting discrimination on the basis of race, national origin, ethnicity, gender, marital status, age, genetic information or disability. The review may include comments or recommendations in areas where the college has achieved or exceeded its goals or in areas where there is incomplete or missing information.





For the 2019-20 report, the factors DFC will identify as part of its review will be embedded after sections of the report and DFC will use these sections to provide feedback to colleges. These will be marked "Completed by Division of Florida Colleges." Example:

Review of Part I: Course Substitutions (Completed by Division of Florida Colleges)

Requirement	Response	Comments	Action
Did the college submit	Select		
the Course Substitution	one.		
Report?			

Part I. Description of Plan Development

Did the college make any changes to the development of the college equity plan? **Make a selection: No** If yes, provide the following applicable updates.

A list of persons, by title and organizational location, involved in the development of the plan.

Response: Click here to enter text.

A description of the participation of any advisory groups or persons.

Response: Click here to enter text.

Review of Part I: Description of Plan Development (Completed by Division of Florida Colleges)

Requirement	Response	Comments	Action
Did the college change the college equity plan?	Select one.		
If yes, applicable updates provided?	Select one.		

Part II. Policies and Procedures that Prohibit Discrimination

This section relates to processes used to ensure that certain policies and procedures are current, accurate, in compliance and available to all students, employees and applicants as required by statute.

A) Has the governing board updated the college's approved and adopted policy of nondiscrimination? **Make a selection: No** If yes, provide the following applicable updates.

Date of revision: Click here to enter text.





Description of the revision: Click here to enter text.

Web link(s) to document the revision: Click here to enter text.

B) Has the college updated the procedures used to notify staff, students, applicants for employment and admission, collective bargaining units and the general public of this policy? **Make a selection: No** If yes, provide updated information.

Response: Click here to enter text.

C) Has the college changed the person(s) designated to coordinate the college's compliance with section 1000.05, F.S.; Rule 6A-19.009-.010, F.A.C.; Title IX; Section 504; or Title II? **Make a selection: No** If yes, provide the following applicable information for each updated contact.

Name/title: Click here to enter text.

Phone number: Click here to enter text.

Address: Click here to enter text.

Email address: Click here to enter text.

Is this contact's information available in the regular notice of nondiscrimination?

Make a selection: Select one.

D) Has the college updated the grievance or complaint procedures for use by students, applicants and employees who allege discrimination? **Make a selection: No** If yes, provide the following applicable updates.

Date of revision: Click here to enter text.

Description of the revision: Click here to enter text.

Web link(s) to document the revision: Click here to enter text.

- E) Grievance procedures should address the following, at a minimum, as required under Rule 6A-19.010(h), F.A.C. Confirm if the college is meeting these requirements.
 - Notifications of these procedures are placed in prominent and common information sources.
 Make a selection: Yes
 - 2) Procedure(s) are designed to encourage prompt and equitable resolution of student, employee and applicant complaints, but do not prohibit individuals from seeking redress from other available sources. **Make a selection: Yes**
 - 3) Procedures prohibit retaliation against any person filing a complaint alleging discrimination or any person alleged to have committed discrimination. **Make a selection: Yes**

If no, provide the college's plan for compliance.

Response: Click here to enter text.





F) Have there been any revisions to nondiscrimination policies or procedures pertaining to:

Title IX?	No
Title II?	No
Section 504?	No
Nondiscrimination policies or procedures pertaining to disability	No
services, including Rule 6A-10.041, F.A.C., that addresses course	
substitution requirements?	
Acquired Immune Deficiency Syndrome/Human	No
Immunodeficiency Virus (AIDS/HIV) Infectious Disease?	
Other policies or procedures related to civil rights or	No
nondiscrimination?	

If yes, address the following for any identified policies or procedures.

Name of the policy and/or procedure(s): Click here to enter text.

Date of revision: Click here to enter text.

Description of the revision: Click here to enter text.

Web link(s) to document the revision: Click here to enter text.

Review of Part II: Policies and Procedures that Prohibit Discrimination (Completed by Division of Florida Colleges)

Requirement	Response	Comments	Action
Have there been any updates to the	Select one.		
college's policy of nondiscrimination			
adopted by the governing board?			
If yes, applicable updates provided?	Select one.		
Have there been any updates to the	Select one.		
procedures utilized to notify staff,			
students, applicants for employment			
and admission, collective bargaining			
units and the general public of this			
policy?			
If yes, applicable updates provided?	Select one.		
Have there been any updates to	Select one.		
person(s) designated to coordinate the			
college's compliance with section			
1000.05, F.S.; Rules 6A-19.009010,			
F.A.C.; Title IX; Section 504; or Title II?			
If yes, applicable updates provided?	Select one.		
Have there been any updates to the	Select one.		
college's grievance or complaint			
procedures for use by students,			
applicants and employees who allege			
discrimination?			





Requirement	Response	Comments	Action
If yes, applicable updates provided?	Select one.		
Grievance procedures should address	-	-	-
the following at a minimum as required			
under Rule 6A-19.010(h), F.A.C.			
Notifications of these procedures	Select one.		
are placed in prominent and			
common information sources.			
Procedure(s) are designed to	Select one.		
encourage prompt and equitable			
resolution of student, employee			
and applicant complaints, but do			
not prohibit individuals from			
seeking redress from other			
available sources.			
Procedures prohibit retaliation	Select one.		
against any person filing a			
complaint alleging discrimination or			
any person alleged to have			
committed discrimination.			
If no, is a plan for compliance	Select one.		
provided?			

Part III. College Employment Equity Accountability Plan

Section 1012.86, F.S., Florida College System institution employment equity accountability program, requires that each college include in its annual equity update a plan for increasing the representation of women and minorities in senior-level positions, full-time faculty positions and full-time faculty positions who have attained continuing contract status. The plan must include specific, measurable goals and objectives, specific strategies and timelines for accomplishing these goals and objectives and comparable national standards as provided by the Florida Department of Education.

A. Data, Analysis and Benchmarks

DFC provides colleges with employment data for the last three fall terms to evaluate employment trends for females and minorities in senior-level positions (also referred to as

Executive/Administrative/Managerial or EAM positions), full-time instructional staff and full-time instructional staff with continuing contract status. DFC also provides colleges with student enrollment percentages by race and gender to be used as the benchmark for setting employment goals, as colleges seek to reflect their student demographics in their employment.





College Full-Time Executive/Administrative/Managerial Staff

Informed by the EMP-EAM tab, complete the following table to analyze the college's attainment of annual goals and long-range goals for increasing the number of women and minorities in EAM positions.

	2018-19 Report					
	Year College	EAM	EAM	EAM		
	Student	Actuals	Actuals	Stated	EAM	EAM Goals
	Population	(%)	(%)	Goals (%)	Goal Met	for
	. (%)	Fall 2018	Fall 2019	Fall 2019	(Yes/No)	Fall 2020
	` ,			Within 10%		Within 10%
				of Student		of Student
Black Female	20.4%	20.8%	19.2%	Population	Yes	Population
				Within 10%		Within 10%
				of Student		of Student
Black Male	13.1%	8.3%	7.7%	Population	Yes	Population
				Within 10%		Within 10%
				of Student		of Student
Hispanic Female	6.5%	0.0%	3.8%	Population	Yes	Population
				Within 10%		Within 10%
				of Student		of Student
Hispanic Male	7.1%	0.0%	3.8%	Population	Yes	Population
Othor Minorities				Within 10%		Within 10%
Other Minorities				of Student		of Student
Female	3.0%	4.2%	3.8%	Population	Yes	Population
				Within 10%		Within 10%
				of Student		of Student
Other Minorities Male	2.2%	4.2%	3.8%	Population	Yes	Population
				Within 10%		Within 10%
				of Student		of Student
White Female	23.2%	29.2%	23.1%	Population	Yes	Population
				Within 10%		Within 10%
				of Student		of Student
White Male	24.5%	33.3%	34.6%	Population	Yes	Population
				Within 10%		Within 10%
				of Student		of Student
Total Female	53.1%	54.2%	50.0%	Population	Yes	Population
				Within 10%		Within 10%
				of Student		of Student
Total Male	46.9%	45.8%	50.0%	Population	Yes	Population

Describe and evaluate strategies for addressing underrepresentation in EAM positions.

Response: The College met all goals within the EAM category by coming well within ten percentage points of the student population. In addition, for the first time in its history of submitting the Annual Equity Update the College achieved representation in all EAM categories.





College Full-Time Instructional Staff

Informed by the EMP-INSTRUCTIONAL tab, complete the following table to analyze the college's attainment of annual goals and long-range goals for increasing the number of women and minorities in full-time instructional positions.

	2018-19					
	Report					
	Year					
	College	INST	INST	INST		
	Student	Actuals	Actuals	Stated	INST	INST Goals
	Population	(%)	(%)	Goals (%)	Goal Met	for
	(%)	Fall 2018	Fall 2019	Fall 2019	(Yes/No)	Fall 2020
	(/0/			Within 10%	(100)110)	Within 10%
				of Student		of Student
Black Female	20.4%	10.5%	11.2%	Population	Yes	Population
			-	Within 10%		Within 10%
				of Student		of Student
Black Male	13.1%	9.4%	10.1%	Population	Yes	Population
				Within 10%		Within 10%
				of Student		of Student
Hispanic Female	6.5%	3.9%	3.9%	Population	Yes	Population
·				Within 10%		Within 10%
				of Student		of Student
Hispanic Male	7.1%	4.4%	5.1%	Population	Yes	Population
				Within 10%		Within 10%
				of Student		of Student
Other Minorities Female	3.0%	3.3%	3.4%	Population	Yes	Population
				Within 10%		Within 10%
				of Student		of Student
Other Minorities Male	2.2%	0.6%	0.0%	Population	Yes	Population
				Within 10%		Within 10%
				of Student		of Student
White Female	23.2%	41.4%	41.0%	Population	Yes	Population
				Within 10%		Within 10%
				of Student		of Student
White Male	24.5%	26.5%	25.3%	Population	Yes	Population
				Within 10%		Within 10%
		=0.454	=0.651	of Student	.,	of Student
Total Female	53.1%	59.1%	59.6%	Population	Yes	Population
				Within 10%		Within 10%
Tabal Nacia	46.004	40.001	40 401	of Student	.,	of Student
Total Male	46.9%	40.9%	40.4%	Population	Yes	Population

Describe and evaluate strategies for addressing underrepresentation in full-time instructional positions.

Response: The College met all goals within the Full-Time Instructional Staff category by coming within ten percentage points of the student population.





College Full-Time Instructional Staff with Continuing Contract

Informed by the EMP-CONTINUING CONTRACT tab, complete the following table to analyze the college's attainment of annual goals and long-range goals for increasing the number of women and minorities in full-time instructional staff with continuing contract positions.

	2018-19 Report Year College Student Population (%)	INST-CONT Actuals (%) Fall 2018	INST-CONT Actuals (%) Fall 2019	INST-CONT Stated Goals (%) Fall 2019	INST-CONT Goal Met (Yes/No)	INST-CONT Goals for Fall 2020
				Within 10%		Within 10%
Black Female	20.4%	10.9%	11.5%	of Student Population	Yes	of Student Population
				Within 10%		Within 10%
				of Student		of Student
Black Male	13.1%	8.5%	9.8%	Population	Yes	Population
				Within 10%		Within 10%
				of Student		of Student
Hispanic Female	6.5%	3.9%	4.1%	Population	Yes	Population
				Within 10%		Within 10%
				of Student		of Student
Hispanic Male	7.1%	5.4%	6.6%	Population	Yes	Population
				Within 10%		Within 10%
				of Student		of Student
Other Minorities Female	3.0%	2.3%	2.5%	Population	Yes	Population
				Within 10%		Within 10%
0.1 84: 84 1	2 22/	0.00/	0.00/	of Student	.,	of Student
Other Minorities Male	2.2%	0.8%	0.0%	Population	Yes	Population
				Within 10%		Within 10%
Math. Transfer	22.20/	42.60/	40.20/	of Student		of Student
White Female	23.2%	42.6%	40.2%	Population	Yes	Population
				Within 10%		Within 10%
NATION AND AND	24.50/	25.60/	25 40/	of Student		of Student
White Male	24.5%	25.6%	25.4%	Population	Yes	Population
				Within 10%		Within 10%
Total Formula	F2 40/	EO 70/	E0 20/	of Student	V	of Student
Total Female	53.1%	59.7%	58.2%	Population	Yes	Population
				Within 10%		Within 10%
Total Mala	46.00/	40.20/	41 00/	of Student	Vaa	of Student
Total Male	46.9%	40.3%	41.8%	Population	Yes	Population

Describe and evaluate strategies for addressing underrepresentation in full-time instructional positions with continued contract.

Response: The College met all goals within the Full-Time Instructional Staff with Continuing Contract category by coming within ten percentage points of the student population.





New Barriers (Optional)

Are there new barriers affecting the successful recruitment and/or retention of females and/or minorities in any employment category?

Response: There are no new barriers affecting the successful recruitment and/or retention of females and/or minorities in any employment category.

Review of Part III (A): Attainment of Annual Goals (Completed by Division of Florida Colleges)

Requirement	Response	Comments	Action
Does the report include an analysis and	-	-	-
assessment of annual and long-range			
goals for increasing women and			
minorities in:			
EAM positions?	Select one.		
Full-time instructional positions?	Select one.		
Full-time with continuing contract	Select one.		
instructional positions?			
Does the report identify any new	Select one.		
barriers affecting the recruitment and			
retention of females and/or minorities?			

B. Evaluations of Employment Practices – Evaluations of Key Personnel and Presidents

1) Provide a summary of the results of the evaluation of department chairpersons, deans, provosts and vice presidents in achieving employment accountability goals. The summary should also briefly describe the remedial steps to be taken when staff evaluations yield unsatisfactory progress toward meeting intended goals.

Response: The Provost's evaluation of the Deans indicates that each Dean has supported and promoted the College's diversity initiatives. Program Chairs, along with all other faculty members, are evaluated by their Dean. Diversity initiatives have been supported by each Dean through promoting diversity among faculty screening committees, participating in and instructing screening committees, and providing equity training for Program Chairs. Deans understand and communicate to the Program Chairs the importance, and associated benefits to the College, of having a well diverse faculty. Remedial steps are taken when staff evaluations yield unsatisfactory progress toward meeting intended goals. Such steps will involve the supervisor re-evaluating past efforts to determine why the goal was not met and to develop new strategies on how to meet future goals. Developing new strategies may include modifying the College's use of the internet to identify targeted recruitment sites for qualified minority and female applicants, expanding publications and advertisements of its vacancies, and revisiting the College's competitive and non-competitive promotional opportunities.

2) Provide a summary of the college's board of trustees' annual evaluation of the performance of the president in achieving the annual and long-term goals and objectives of the employment equity plan.





Response: In May of 2019 the TCC District Board of Trustees indicated that TCC is truly fortunate to have President Murdaugh at the helm. His vision for the future of the College, his awareness of its current needs, and his ability to inspire his team to accomplish the mission are superb. President Murdaugh creates an open, inclusive and collegial environment in which all ideas are heard, discussed and given the respect that they deserve. Dr. Murdaugh continues to demonstrate the passion, leadership and vision for the College's success.

3) What is the date of the president's most recent evaluation?

Response: 1	May 20,	2019
-------------	---------	------

Review of Part III (B): Evaluations of Employment Practices (Completed by Division of Florida Colleges)

Requirement	Response	Comments	Action
Does the report include a summary of	Select one.		
the results of the evaluation of			
department chairpersons, deans,			
provosts and vice presidents in			
achieving employment accountability			
goals?			
Does the summary describe the	Select one.		
remedial steps to be taken when staff			
evaluations yield unsatisfactory			
progress toward meeting intended			
goals?			
Does the report include a summary of	Select one.		
the results of the annual evaluation of			
the college president in achieving the			
annual and long-term goals and			
objectives?			
Does the report include the date of the	Select one.		
most recent presidential evaluation?			

C. Additional Requirements

The college should complete the following related to additional processes required by section 1012.86, F.S.

1) The college maintains diversity and balance in the gender and ethnic composition of the selection committee for each vacancy. **Make a selection: Yes**Include a brief description of guidelines used for ensuring balanced and diverse membership on selection and review committees.





Response:: Prior to the release of applications, the hiring authority will recommend names of persons to serve on the Review Team, and specify a person to serve as Review Team Chair. Inclusion of women and minorities is strongly recommended. It is the responsibility of the hiring authority to ensure that the Review Team composition is in accordance with the College's equity plan. The make-up of the Review Team may encompass two or more members, excluding non-voting or ex-officio members. The President has the flexibility of altering the selection process for executive positions.

2) Briefly describe the process used to grant continuing contracts.

Response: Faculty members must serve at the College in a probationary status in accordance with the provisions and intent of 6A-14.0411(1)(a)(b)(c)(d) FAC for five full years in the capacity of a full-time faculty member. Continuing Contract is recommended to the Board of Trustees by the President for faculty members who have received satisfactory ratings on the evaluation of the performance of their duties and responsibilities during the probationary period.

3) Briefly describe the process used to annually apprise each eligible faculty member of progress toward attainment of continuing contract status.

Response: Full-time faculty and Deans meet to set/review goals in the fall of each year. The Deans meet with faculty members in the spring to provide an evaluation based on the goals established in the fall, including a variety of measures related to teaching and other faculty responsibilities. Each faculty member will receive an annual classroom observation (Continuing Contract faculty receive a bi-annual classroom observation unless a more frequent review is needed). The visits are conducted by the Dean/Division Director or Program Chair and will be followed by a conference to discuss the observations. The results of the observation and conferences may be incorporated as a part of the annual evaluation report. For Continuing Contract faculty, the conference may be a part of the annual assessment conference. During the assessment conference, the faculty member will review his/her progress toward established goals and present next year's goals to the Dean/Division Director. The discussion consists of observations based on any classroom visit, items suggested in student evaluations and other resources as appropriate.

4) Briefly describe the college's budgetary incentive plan to support and ensure the attainment of employment equity accountability goals. Include how resources will be allocated to support the implementation of strategies and the achievement of goals in a timely manner.

Response: The College allocates funds for advertising in national publications and web sites, with direct marketing strategies targeting specific minority groups. In addition, the College allocates travel funds to invite applicants to campus for interviews.

5) Salary Information: In the following table, include the salary ranges in which new hires were employed compared to the salary ranges for employees with comparable experience and qualifications as required in section 1012.86(2)(b)(5), F.S. Add additional rows if needed.





Note: Salary information is requested only for new hires. New hire information can be found in your Fall Staff Survey IPEDS report. Race and gender information are not required; however, the college may choose to include additional information for purposes of diversity analysis.

	Job Classification	# of New Hires*	New Hires* Salary Range	# of Existing Employee(s) with Comparable Experience	Existing Employee* Salary Range
Row 1	Managerial Professional	3	\$69,360 - \$86,700	38	\$51,676 - \$120,460
Row 2	Faculty: Annual Contract	4	\$46,240 - \$49,274	68	\$47,196 - \$55,216
Row 3	Classified Staff	36	\$18,622 - \$39,261	175	\$24,960 - \$53,868
Row 4	Classified Staff/Professionals	26	\$32,626 - \$65,000	169	\$25,459 - \$79,233
Row 5	Administrative	0			
Row 6	Executive	1	\$212,000	14	\$93,126 - \$166,100
Row 7					

^{*}IPEDS definition of New Hires: Includes full-time permanent new hires on the payroll of the institution between November 1, 2018, and October 31, 2019, either for the first time (new to the institution) or after a break in service and who are still on the payroll of the institution as November 1, 2018.

Review of Part III(C): Additional Requirements (Completed by Division of Florida Colleges)

Requirement	Response	Comments	Action
Does the report include a brief	Select one.		
description of guidelines used for			
ensuring balanced and diverse			
membership on selection and review			
committees?			
Does the report include a description of	Select one.		
the process used to grant continuing			
contracts?			
Does the report include a description of	Select one.		
the process used to annually apprise			
each eligible faculty member of			
progress toward attainment of			
continuing contract status?			
Has the college developed a budgetary	Select one.		
incentive plan to support and ensure			
attainment of the goals developed			
pursuant to section 1012.86, F.S.?			
Did the college include a summary	Select one.		
of the incentive plan?			
Did the summary include strategic	Select one.		
resource allocation?			





Requirement	Response	Comments	Action
Does the report include a comparison	Select one.		
of the salary ranges of new hires to			
salary ranges for employees with			
comparable experience and			
qualifications?			

Part IV. Strategies to Overcome Underrepresentation of Students

A.Student Enrollments

Colleges will continue to examine data trends, using the ENROLLMENT tab, in the representation of students by race, ethnicity, gender, students with limited English-language proficiency (LEP) skills and students with disabilities (DIS) (self-reported) for first-time-in-college (FTIC) and overall enrollment. Based on goals from previous equity reports, identify areas where goals (number of enrollments) set by the college last year were achieved and set goals for 2018-19 reporting year.

		FTIC		Overall Enrollments		
Enrollments	2018-19 Goals	2018-19 Goals Achieved (Yes/No)	2019-20 Goals	2018-19 Goals	2018-19 Goals Achieved (Yes/No)	2019-20 Goals
Black Males						
	Increase the	NO, The gap	Increase the	Decrease	No, The	Decrease
	percentage of	between	percentage	the gap	gap	the gap
	Black Male FTIC	Black Male	of Black	between	between	between
	as a	FTIC as a	Male FTIC as	Black Male	Black	Black Male
	percentage of	percentage	а	FTIC and	Males FTIC	FTIC and
	the total	of the total	percentage	Black Male	and Black	Black Male
	number of FTIC	number of	of the total	Total	Male Total	Total
	students	FTIC	number of	Enrollment	Enrollment	Enrollment
		remained	FTIC	by 1%	remained	by 1%
		flat	students		flat	
		(decreased			(increased	
		by .1%)			by .2%)	
Black	None	None	None	Decrease	No, The	Decrease
Females				the gap	gap	the gap
				between	between	between
				Black	Black	Black
				Female and	Female	Female
				Black Male Total	and Black Male Total	and Black Male Total
				Enrollment	Enrollment	Enrollment
					increased	
				by 1%	by 1.1%	by 1%
					DY 1.1%	





		FTIC		Ove	erall Enrollme	nts
Enrollments	2018-19 Goals	2018-19 Goals Achieved (Yes/No)	2019-20 Goals	2018-19 Goals	2018-19 Goals Achieved (Yes/No)	2019-20 Goals
Hispanic	None	None	None	Increase the Hispanic Total Enrollment by 1% over prior year Total Enrollment	No, The Hispanic Total Enrollment remained flat	Increase the Hispanic Total Enrollment by 1% over prior year Total Enrollment
Other						
Minorities	None	None	None	None	None	None
White	None	None	None	None	None	None
Female	None	None	None	None	None	None
Male	None	None	None	None	None	None
LEP	None	None	None	None	None	None
DIS	None	None	None	None	None	None

Colleges should continue to assess, modify and/or develop new methods and strategies for accomplishing the established goals that have not been achieved based on goals set in the previous year.

The college is achieving all goals: **No** If no, provide:

An evaluation of each of the methods and strategies developed to increase student enrollments from underrepresented groups.

Response: TCC experienced enrollment declines for 2018-2019 both overall (-2%) and FTIC (-5%) that have impacted our ability to meet student enrollment goals. We did experience a slight increase in FTIC black females but in most categories numbers remained flat or slightly down. We continue to evaluate our recruitment and enrollment processes looking for stop-gaps in processes that can be addressed, have launched an online virtual tour for prospects from out of district, and offer a TCC Preview Day for local high school students. As stated last year, we continue to expand our dual enrollment outreach specifically to high schools in the 32304 Zip code, continue marketing and recruitment strategies focused on TCC2FSU and TCC2FAMU, are using texting and chat through our Enrollment Call Center, added Track and Field, and expanded our out of class non-academic supports. We also continue to support our Take Stock In Children and Talent Search programs.





New methods and strategies, if applicable.

Response: 1. In adopting the College's new strategic plan (2019-2023), equity, specifically closing equity achievement gaps, was identified as our top priority. As we disaggregated data, we found two equity challenges that the college is working to address: (a) Gaps in completion rate and (b) Low college enrollment and high failure rates of students at our closest (and majority/minority) high school. 2. TCC has invested in a Summer Bridge program (Eagles RISE Academy) which identifies areas in which under-prepared students tend to struggle and then strengthens college readiness for these students who are transitioning to college from some of our most vulnerable high schools. This program provides students a jump start on building academic skills, especially in English and Math. It provides students the opportunity to become acquainted with college resources, college expectations, and to interact with faculty and staff. Students participate in a learning community model where select classes are clustered along with a math immersion class and student engagement seminars. 3. Student onboarding practices have been realigned to help ensure a more seamless transition to college, with the new student orientation serving as a critical component in building strong and effective early connections. Participation in the college orientation program is the initial step of connecting students to advisers and helping them feel that they authentically belong and are supported as they start their college career. We focused our efforts to maximize our time with students to inform them of first-year programs, academic advising, learning support and charting their path to success at the college. In addition, we identified social and personal development services which meet the needs of students, such as mental health counseling services. 4. We have prioritized our partnerships with K- 12 by expanding dual enrollment opportunities, by supporting a mentoring program at our middle schools and by connecting our college faculty to high school faculty. Those strategies have been impactful and led to a 33 percent growth in dual enrollment over the past two years. 5. The college partnered with the Florida College Access Network to become the Local College Access Network (LCAN). LCANs are community-based bodies made up of representatives from K-12, higher education, nonprofits, local government, business and economic development, and philanthropic organizations. These collaborative networks are committed to increasing college and career readiness, access, and attainment rates.

B.Student Completions

This year's report evaluates completions of Associate in Arts (AA) degrees, Associate in Science/Associate in Applied Science (AS/AAS) degrees, certificates and baccalaureate degrees, as documented in the COMPLETION tab. Based on goals from previous equity reports, identify areas where goals (number of degree/certificate completions) set by the college last year were achieved and set goals for 2019-20. Certificates include: College Credit Certificates (CCC); Career Certificates (CC); Applied Technology Diplomas (ATD); Education Preparation Institution Certificates (EPI); Certificates of Professional Preparation (CPP); Apprenticeship Programs (APPR); and Advanced Technical Certificates (ATC).





	2018-19	2018-19 Goals	2019-20
AA Degrees	Goals	Achieved (Yes/No)	Goals
Black	Increase the	Yes, The percentage	Increase the
	percentage of Black	of Black students	percentage of Black
	students who	who completed AA	students who
	complete AA degrees	degrees increased by	complete AA degrees
	by 1%	1.8%	by 1%
Hispanic	None	None	None
Other Minorities	None	None	None
White	None	None	None
Female	None	None	None
Male	Increase the	No, The percentage	Increase the
	percentage of Male	of Male students	percentage of Male
	students who	who completed AA	students who
	complete AA degrees	degrees decreased by	complete AA degrees
	by 1%	2.7%	by 1%
LEP	None	None	None
DIS	None	None	None
	2018-19	2018-19 Goals	2019-20
AS/AAS Degrees	Goals	Achieved (Yes/No)	Goals
	Increase the	No, The percentage	Increase the
Black Males	percentage of Black	of Black Male	percentage of Black
	Male students who	students who	Male students who
	complete AS degrees	completed AS	complete AS degrees
	by 1%	degrees remained	by 1%
		flat (decreased by	
		.4%)	
Black Females	Increase the	No, The percentage	Increase the
	percentage of Black	of Black Female	percentage of Black
	Female students who	students who	Female students who
	complete AS degrees	completed AS	complete AS degrees
	by 1%	degrees	by 1%
		decreased by 4.5%	
Hispanic	None	None	None
Other Minorities	None	None	None
White	None	None	None
Female	None	None	None
Male	None	None	None
LEP	None	None	None
DIS	None	None	None
	110110	None	None
	l .	l .	į





0.45	2018-19	2018-19 Goals	2019-20
Certificates	Goals	Achieved (Yes/No)	Goals
Black	Increase the	Yes, The percentage	Increase the
	percentage of Black	of Black students	percentage of Black
	students who	who completed	students who
	complete certificate	certificate programs	complete certificate
	programs by 1%	increased by 7.9%	programs by 1%
Hispanic	None	None	None
Other Minorities	None	None	None
White	None	None	None
Female	None	None	None
Male	None	None	None
LEP	None	None	None
DIS	None	None	None
	2018-19	2018-19 Goals	2019-20
Baccalaureate Degrees	Goals	Achieved (Yes/No)	Goals
Black	None	None	None
Hispanic	None	None	None
Other Minorities	None	None	None
White	None	None	None
Female	None	None	None
Male	None	None	None
LEP	None	None	None
DIS	None	None	None

Colleges should continue to assess, modify and/or develop new methods and strategies for accomplishing the established goals that have not been achieved based on goals set in the previous year.

The college is achieving all goals: **No** If no, provide:

An evaluation of each of the methods and strategies developed to increase student completions from underrepresented groups.

Response: While the College has not achieved all goals, we have seen success in increasing the number of black students earning Associate in Arts degrees and certificates. We continued our work with mapping out academic pathways, strengthened our transfer support programs, and ensured students earned the certificates that were embedded into the A.S. programs.

New methods and strategies, if applicable.

Response: 1. Understanding that student pathways are personal and must be based on a student's strengths, interests, and values, the College launched the SuperStrong Assessment during orientation to help students make informed career decisions. Together, students and advisors determine the student's schedule and create a holistic support plan for a successful year. 2. Framed through the lens of our equity data, over 170 faculty and staff participated in





design thinking sessions to address the question of "How might TCC redesign its student experience through an innovative model that removes barriers for all students to be successful?" Various sessions produced a list of campus-wide barriers and identified high impact strategies to address barriers. Through our CCSSE and SENSE data we gained an awareness that while we offer students a multitude of services, they did not see the relationship of those to their individual experience. This led to a strategy aligned to the strategic plan to redesign our student services model through the lens of students and to deepen the integration of those services. The redesigned model is founded on the principles of Connections, Academics, Resources, and Engagement. 3. Together with Flagler's leadership, we have re-energized the partnership to align programming with in-demand professions across the state of Florida, while working to remove barriers to access for our students. To address the state's growing teaching shortage, leadership from both institutions worked to establish a 2+2 articulation agreement in Education at a cost of under \$10,000. Nursing, another in-demand career, is facing a state shortage that will create a need for more than 14,000 Registered Nurses (RN). In response, TCC developed a Bachelor of Science in Nursing (BSN) program in 2016. TCC established an articulation agreement with Lively Technical College to provide a bridge for its licensed practical nursing graduates into our BSN program. 4. We also launched Math Champions, a tutoring and intensive support program. The student-tutors are embedded in the developmental math courses as peer mentors and work with students during class time to provide one-on-one support. 5. We are expanding our out of class support through such services as Talon's Market (free food pantry) and FarmShare, mental health counseling, and have hired a case manager to work with students whose basic needs are impacting student success.

C. Student Success in Targeted Programs

The college's plan for 2018-19 should have included methods and strategies to increase the participation of students in programs and courses in which students have been traditionally underrepresented, including, but not limited to, mathematics, science, computer technology, electronics, communications technology, engineering and career education, as required under section 1000.05(4), F.S. Colleges should provide any updates to methods and strategies, if applicable.

The college is providing updates: **Yes** If no, provide:

An evaluation of each of the methods and strategies developed to increase underrepresented student participation in programs and courses.

Response: Tallahassee Community College offers several programs that are geared towards increasing participation of students in programs and courses in which students have been traditionally underrepresented, including, but not limited to, mathematics, science, computer technology, electronics, communications technology, engineering and career education, as required under §1000.05, F.S. The programs include: Florida Georgia Louis Stokes Alliance for Minority Participation (FGLSAMP), Sister 2 Sister, and Black Male Achievers. Each program provides strategies to increase participation for underrepresented students such as:





Strategy	Expected Outcomes	Assessment Method	Results
The College offers paid Internship Opportunities for underrepresented students who are enrolled in STEM related courses and programs. Provide better marketing to current students by contacting students who identify as being interested in STEM. Also, work with faculty to identify interested students within the STEM classes.	Number of underrepresented students participating in STEM internships will increase by 10%.	Compare number of underrepresented students participating in internships during 2016-2017 to 2017-2018 to 2018-2019.	2016-2017: 12 students 2017-2018: 18 students 2018-2019: 18 students The College did not experience an increase in underrepresented students participating in STEM internships. The number of students remained the same. The College will continue to explore methods to further increase participation. 2019- 2020 data will not be available until June 2020.
The college offers scholarship opportunities for underrepresented students who are enrolled in STEM related programs (scholarships provided through FGLSAMP and STEM Star). Provide better marketing to incoming high school students by visiting high school senior nights; participating in the scholarship fairs; contacting students who identify as being interested in STEM.	Number of qualified awardees will increase by 10%.	Compare number of underrepresented students awarded scholarships during 2016-2017 to 2017-2018 to 2018-2019.	2016-2017; 30 students 2017-2018: 30 students 2018-2019: 35 students The College increased the number of underrepresented students who were awarded scholarships. The College will continue to explore more options to increase the number of students. 2019-2020 data will not be available until June 2020.





The College offers STEM Center tutoring for STEM Gateway Courses.	Number of underrepresented students successfully completing STEM Gateway Courses will increase by 10%.	Compare the success rates of underrepresented students participating in tutoring provided by the STEM Center to the underrepresented students who are not participating in tutoring during 2016-2017 to 2017-2018 to 2018-2019.	2016-2017: 24 students 2017-2018: 36 students 2018-2019: 38 students The College experienced a very small increase in underrepresented students participating in STEM internships. The College will continue to explore methods to further increase participation. 2019- 2020 data will not be available until June 2020.
The College offers extracurricular Workshops to increase STEM awareness: Robotics Workshop; Drone Workshop; 3 D Printing Workshop; Auto-Cad Workshop. Increase marketing for the workshops as well as increase the number of available workshops.	Number of underrepresented students participating in extracurricular workshops will increase by 10%.	Compare number of underrepresented students participating in the activities during 2016-2017 to 2017-2018 to 2018-2019.	2016-2017: 51 students 2017-2018: 86 students 2018-2019: 88 students The College experienced a small increase in underrepresented students participating in extracurricular workshops and STEM internships. The College will continue to explore methods to further increase participation. 2019-2020 data will not be available until June 2020.
The College offers Career Awareness Workshops for underrepresented students: Increase the offerings of STEM Career Workshops and invite underrepresented professionals to discuss their career pathway.	Increase the number of Career Awareness Workshops for underrepresented students.	Compare the number of workshops offered each year.	2017-2018: 5 workshops 2018-2019: 10 The College offered increased Career Awareness Workshops for students by 50%. The College continues to





			develop workshops. 2019-2020 data will not be available until June 2020.
The College has implemented a Math Champions initiative to provide peer tutoring. Students will provide tutoring and study workshops.	An increase of success for participating students in Math by 5%. Increase time to completion of Math sequence.	Success rates for underrepresented students participating vs. control (students that do not).	The success rates of students participating in the Math Champions initiative was 5% points higher than nonparticipants based on students enrolled in math courses during the 2017-2020 academic year.





Part V. Substitution Waivers for Admissions and Course Substitutions for Eligible Students with Disabilities

Course Substitution Report, Form CSR01

Please list the number of students who received course substitutions as well as the required course(s), substitution(s) provided and discipline area (e.g., mathematics) by disability type beginning with the fall semester of the preceding academic year. For the courses, please include the prefix, course number and course name (e.g., ENC 1101 Composition I). Add rows if necessary. Please indicate "0" for the number of students if no substitutions were granted.

Disability Type	Number of Students	Required Course(s) (prefix, number and title)	Substituted Course(s) (prefix, number and title)	Discipline Area
Deaf/Hard of Hearing				
Visual Impairment				
Specific Learning Disability	26	MGF1106 Mathematics I for Liberal Arts MGF1107 Mathematics II for Liberal Arts	MAT1033 Intermediate Algebra OCE1001 Introductory Oceanography EVR1001 Introduction to Environmental Sciences BSC1005 Introduction to Biological Sciences AST1002 Introduction to Astronomy MET1010 Meteorology GLY2160 Geology of National Parks ESC1000 Earth and Its Environment CGS1060 Computer and Internet Literacy EME2040 Introduction to Technology for Educators	General Education Mathematics





Disability Type	Number of Students	Required Course(s) (prefix, number and title)	Substituted Course(s) (prefix, number and title)	Discipline Area
		Two (2) Semesters of Foreign Language	ANT2410 Introduction to Cultural Anthropology	Foreign Language
Orthopedic Impairment				
Speech/Langua ge Impairment	1	Two (2) Semesters of Foreign Language	AML2600 African American Literature LIT2323 Multicultural Mythology	Foreign Language
Emotional or Behavioral Disability	5	MGF1106 Mathematics I for Liberal Arts MGF1107 Mathematics II for Liberal Arts	CGS1060 Computer and Internet Literacy AST1002 Introduction to Astronomy EME2040 Introduction to Technology for Educators	General Education Mathematics
		Two (2) Semesters of Foreign Language	AML2600 African American Literature ANT2410 Introduction to Cultural Anthropology	Foreign Language
Autism Spectrum Disorder	1	MGF1106 Mathematics I for Liberal Arts MGF1107 Mathematics II for Liberal Arts	CGS1060 Computer and Internet Literacy OCE1001 Introductory Oceanography	General Education Mathematics
Traumatic Brain Injury	1	MGF1106 Mathematics I for Liberal Arts	EVR1001 Introduction to Environmental Sciences CGS1060 Computer and Internet Literacy	General Education Mathematics





Disability Type	Number of Students	Required Course(s) (prefix, number and title)	Substituted Course(s) (prefix, number and title)	Discipline Area
		MGF1107 Mathematics II for Liberal Arts		
Other Health Impairment	1	Two (2) Semesters of Foreign Language	N/A	Foreign Language

How many requests for course substitutions were made and how many substitutions were granted during the preceding academic year? (Please list the number of requests per semester starting with the fall semester.) Please indicate "0" if no substitutions were requested or granted.

Semester	Number of Substitutions Requested	Number of Substitutions Granted
Fall	23	19
Spring	15	12
Summer	5	4
Total	43	35

Review of Part V: Course Substitutions (Completed by Division of Florida Colleges)

Requirement	Response	Comments	Action
Did the college submit	Select		
the Course Substitution	one.		
Report?			





Part VI. Gender Equity in Athletics

The college offers athletic programs: Select one. If no, move to the next section. If yes, complete this section.

Assessment of Athletic Programs

Section 1006.71, F.S., Gender equity in intercollegiate athletics, is applicable to postsecondary institutions offering athletic programs. Florida College System institutions that offer athletic programs shall develop a gender equity plan pursuant to section 1000.05, F.S. The plan is to include consideration of equity in sports offerings, participation, availability of facilities, scholarship offerings and funds allocated for administration, recruitment, comparable coaching, publicity and promotion and other support costs. An annual assessment is required and each college president is to be evaluated on the extent to which gender equity goals have been accomplished.

For this part, provide the college's latest Equity in Athletics Disclosure Act (EADA) Survey Federal Report as an appendix.

Data Assessment

Section 1006.71, F.S., requires an assessment of major areas to evaluate the college's progress toward gender equity in athletics.

Provide updates or new information related to sports offerings; participation; availability of facilities; scholarship offerings; funds allocated for administration, recruitment, comparable coaching, publicity and promotions; or other considerations by the college to continue efforts to achieve gender equity. If the college is not in compliance with Title IX, updates must be included in the college's Corrective Action Plan of this report.

Compliance with Title IX

Using athletic participation data from the latest EADA Survey Federal Report, complete the following table to determine gender equity based on participation rates.

Athletic Participation by Gender Compared to Student Enrollments by Gender for July 1, 2017, through June 30, 2018, and July 1, 2018, through June 30, 2019

	2017-18			2018-19			
	Males	Females	Total		Males	Females	Total
Total Number of Athletes	44	41	85	Total Number of Athletes	54	41	95
Percent of Athletes by	51.8%	48.2%	100%	Percent of Athletes by	56.8%	43.2%	100%
Gender				Gender			
Total Number of	6,833	7,609	14,443	Total Number of	6,619	7,497	14,116
Enrollments				Enrollments			
Percent of Enrollments	47.3%	52.7%	100%	Percent of Enrollments	46.9%	53.1%	100%
by Gender				by Gender			
Difference between the	4.5%	-4.5%		Difference between the	9.9%	-9.9%	
percent of athletes and				percent of athletes and			
the percent of students				the percent of students			
enrolled				enrolled			





Proportionality of Participation

Based on the table, is the percentage of female athletes greater than (or at least within 5 percentage points of) the percent of female students enrolled? **2017-18**: **Yes 2018-19**: **No**Based on the participation rates of female athletes compared to female enrollments and based on the college's athletic program assessment as presented in the EADA Survey Federal Report, check at least one component below for assuring the institution is in compliance with Title IX, Gender Equity in Athletics.

- □ Accommodation of interests and abilities
- Substantial proportionality

Corrective Action Plan

If the program is not in compliance, complete the Corrective Action Plan below and specify or update the plan to achieve compliance. Include completion dates for each method and strategy.

Had these individuals been part of the report, our participation numbers would have only been off by 0.5%. Cross country provides the best opportunity for growth in female participation. To help with recruitment and participation, emails will be sent to the student	Gender Equity in Athletics Component	Planned Actions to Address Deficiencies Found in Athletics	Responsible Person(s) and Contact Information	Timelines
population throughout summer term, seeking female interest. Additionally, athletics will coordinate a campus tour opportunity in conjunction with the FHSAA Cross Country Championships, which will be held in Tallahassee in November 2020. This will provide a dedicated opportunity to be in front of potential recruits, connect with admissions representatives and visit campus while learning about the	Athletic Participation by Gender Compared to Student	(three softball, four cross country) who had originally committed to participating but did not follow through, and replacing those individuals is not always realistic. Had these individuals been part of the report, our participation numbers would have only been off by 0.5%. Cross country provides the best opportunity for growth in female participation. To help with recruitment and participation, emails will be sent to the student population throughout summer term, seeking female interest. Additionally, athletics will coordinate a campus tour opportunity in conjunction with the FHSAA Cross Country Championships, which will be held in Tallahassee in November 2020. This will provide a dedicated opportunity to be in front of potential recruits, connect with admissions representatives and visit	chaneyr@tcc.fl.edu	2020 – email campaign to TCC students. November 2020 – hold recruitment





Review of Part VI: Gender Equity in Athletics (Completed by Division of Florida Colleges)

Requirement	Response	Comments	Action
Does the report include the Equity in	Select one.		
Athletic Disclosure Act (EADA) Survey			
Federal Report for 2019?			
Does the equity report reflect updates	Select one.		
or new information related to: sports			
offerings; participation, availability of			
facilities; scholarship offerings; funds			
allocated for administration,			
recruitment, comparable coaching, publicity and promotions, or other			
considerations by the college to			
continue efforts to achieve gender			
equity?			
Is the percentage of female athletes	Select one.		
greater than (or at least within 5			
percentage points of) the percent of			
female students enrolled?			
Does the report include any of the	Select one.		
following to ensure compliance with			
Title IX?			
Accommodation of interests and	Select one.		
abilities			
Substantial proportionality	Select one.		
History and practice of expansion of	Select one.		
sports			
If there were any disparities in sections	Select one.		
A or B, or if the percentage of female			
participants was not substantially			
proportionate to the percentage of			
female enrollments, did the college submit a corrective action plan?			
Submit a corrective action plan?			

Part VII. Signature Page

FLORIDA EDUCATIONAL EQUITY ACT 2019-2020 Annual EQUITY UPDATE REPORT Signature Page

Tallahassee Community College

The college ensures that section 1000.05, F.S., section 1006.71, F.S., and section 1012.86, F.S., and implementing Rules 6A-6A-10.041 and 6A-19.001-.010, F.A.C., referenced in this report, are properly implemented and that this institution prohibits discrimination against students, applicants for admission, employees or applicants for employment on the basis of race, color, ethnicity, national origin, gender, pregnancy, disability, age or marital status.

The college has developed policies and procedures for providing reasonable substitutions for admission, graduation, study program admission and upper-division entry for eligible students with disabilities as required by section 1007.264 and section 1007.465, F.S., and for implementing Section 504 of the Rehabilitation Act of 1973.

The institution is in compliance with the identified components of the athletic programs, as required by Title IX, the Florida Educational Equity Act, section 1006.71, F.S., Gender equity in intercollegiate athletics and, where not compliant, the college has implemented a corrective action plan. (Applicable for institutions with athletic programs.)

The college actively implements and monitors the Employment Equity Accountability Plan and certifies compliance with all statutory requirements of section 1012.86, F.S.

Renae Tolson, Equity Officer	DATE
Jim Murdaugh, Ph.D., President	DATE
Eugene Lamb, Jr., Chair, College Board Of Trustees	DATE

Per DFC instruction, Tallahassee Community College's 2019-2020 Equity Report approval is scheduled for the next District Board of Trustees meeting which will be held on May 18, 2020.





This concludes the 2019-20 Annual Equity Update Report, which must be submitted, as a Word document, to FCSInfo@fldoe.org by May 1, 2020. Colleges may attach additional files (PDF or Word) as appendices. Note: while the report must be submitted by May 1, 2020, DFC will accept signature pages signifying district board of trustees' approval after the May 1, 2020, deadline, if the college indicates the equity report approval is scheduled for the next district board of trustees meeting.

The Report on Athletic Program Participation Rates and Financial Support Data EADA Report

Tallahassee Community College October 15, 2019 Any coeducational institution of higher education that participates in Title IV, the federal student aid program, and has an intercollegiate athletics program, must comply with the EADA by preparing an annual report, officially called The Report on Athletic Program Participation Rates and Financial Support Data; more commonly known as the EADA Report. The EADA Report must be published by October 15 each year and must be made available upon request to students, prospective students, and the public. A prospective student is defined as an individual who has contacted an eligible institution requesting information concerning admission to that institution.

Total Institutional Undergraduate Population by Gender

Number of male and female full-time undergraduate students that attended the school

	Number	Percentage
Male	2,923	50%
Female	2,880	50%
TOTAL	5,803	100%

Sports Teams and Participation by Gender

Sport	Male	Female
Baseball	26	
Basketball	15	14
Softball		17
Track and Field and Cross		
Country (combined)		
Track and Field (Indoor)	0	0
Track and Field (Outdoor)	7	5
Cross Country	7	7
TOTAL	55	43
Total Unduplicated Participants	54	41
Percentage	56.8%	43.2%

NOTES:

Cross country includes five males and four females who participated in the event of half marathon.

One male and two females who participated in cross country also participated in track and field (outdoor).

Total Amount of Athletically Related Student Aid Awarded

	Male	Female	Total
	\$483,791	\$477,591	\$961,382
Percentage	50.3%	49.7%	100%

Total Expenses Incurred

	Male	Female	Total
	\$818,206	\$757,407	\$1,575,613
Percentage	51.9%	48.1%	100%

Total Revenues

	Male	Female	Total
	\$818,206	\$757,407	\$1,575,613
Percentage	51.9%	48.1%	100%

Total Expenses By Team

	Male	Female	Total
Baseball	\$403,095		
Basketball	\$399,301	\$375,275	
Cross Country and	\$15,810	\$24,620	
Track & Field			
Softball		\$357,512	
TOTAL	\$818,206	\$757,407	\$1,575,613
Percentage	51.9%	48.1%	100%

Total Revenues By Team

	Male	Female	Total
Baseball	\$403,095		
Basketball	\$399,301	\$375,275	
Cross Country and	\$15,810	\$24,620	
Track & Field			
Softball		\$357,512	
TOTAL	\$818,206	\$757,407	\$1,575,613
Percentage	51.9%	48.1%	100%

Head Coaches - Men's Teams

	Male Head Coaches			Female Head Coaches				
	FT	PT coach	FT emp	PT emp	FT coach	PT coach	FT emp	PT emp
	coach							
Baseball	1		1					
Basketball	1		1					
Cross Country		1*		1*				
and Track & Field								
TOTAL	2	1	2	1				
*- the same individual coached both the cross country and track and field teams								

Head Coaches - Women's Teams

	Male Head Coaches			Female Head Coaches				
	FT	PT coach	FT emp	PT emp	FT coach	PT coach	FT emp	PT emp
	coach		·				-	-
Basketball		1		1				
Cross Country		1*		1*				
and Track & Field								
Softball					1		1	
TOTAL		2		2	1		1	
*- the same individual coached both the cross country and track and field teams								

Head Coaches Salaries

	Men's Teams	Women's Teams
Average salary	\$40,062	\$36,637
No. of coaches included	3	3
Average salary per FTE	\$56,692	\$51,845
No. of FTE included	2.12	2.12

Assistant Coaches - Men's Teams

	Male Assistant Coaches			Female Assistant Coaches			es	
	FT	PT coach	FT emp	PT emp	FT coach	PT coach	FT emp	PT emp
	coach			or				or
				volunteer				volunteer
Baseball		5		5				
Basketball		3		3				
Cross Country &						1		1
Track and Field								
TOTAL		8		8		1		1

Assistant Coaches - Women's Teams

	Male Assistant Coaches			Female Assistant Coaches			es	
	FT	PT coach	FT emp	PT emp	FT coach	PT coach	FT emp	PT emp
	coach			or				or
				volunteer				volunteer
Basketball		3		3		1		1
Cross Country &						1		1
Track and Field								
Softball						2		2
TOTAL		3		3		4		4
NOTE: The same	NOTE: The same individual was an assistant coach for cross country and track & field.							

Assistant Coaches Salaries

	Men's Teams	Women's Teams
Average salary	\$7,957	\$8,033
No. of coaches used to calculate	7	6
the average salary		
No. of volunteer coaches	2	1
Average salary per FTE	\$41,566	\$22,628
No. of FTE included	1.34	2.13



May 18, 2020

MEMORANDUM

TO: Jim Murdaugh, Ph.D.

President

FROM: Barbara Wills, Ph.D.

Vice President for Administrative Services and Chief Business Officer

SUBJECT: Construction Status Report

Item Description

This item describes the status of various construction, renovation, remodeling and site improvement projects at all TCC locations for the Board of Trustees.

Overview and Background

The attached Construction Status report details the noteworthy construction and renovation projects being undertaken to support the educational mission of the College.

Past Actions by the Board

None.

Funding/Financial Implications

All construction and renovation projects are funded prior to approval, with most being funded from capital improvement fees.

Recommended Action

Presented as an information item only.

CONSTRUCTION STATUS REPORT - AS OF MAY 2020

MAIN CAMPUS (SITE 1)

TASK	% COMPLETE	DUE DATE	NOTES
Foundation Classroom Renovation - SM 116	95%	TBD	Underway
Foundation Classroom Renovation – TPP 130	95%	TBD	Underway
Foundation Classroom Renovation – TPP 205	95%	TBD	Underway
Foundation Classroom Renovation – HSS 118	65%	TBD	Underway
AMTC Welding Lab	10%	TBD	Plans review complete. EDA Site Certificate approved. Developing CM RFP with EDA specifics.
Conversion of TESA Locks to C-Cure (Main Campus)	90%	Apr 2020	Underway
Sidewalk Repairs, Elimination of Trip Hazards	Continuous	On-going	Ground 955 Trip Hazards and Replaced 25 sections of Sidewalk
AD bldg. 27 Roof Restoration	100%	April 2020	Complete
SUSTAINABILITY	% COMPLETE	DUE DATE	NOTES
Hydration Stations	Continuous	On-going	Prevented 146,459 Plastic Bottles from going to landfills
Recycled Plastic Lumber/Furniture	Continuous	On-going	Prevented 1,567,000 Plastic Bags from going to landfills

GADSDEN (SITE 2)

TASK	% COMPLETE	DUE DATE	NOTES
None to report			

FLORIDA PUBLIC SAFETY INSTITUTE (SITE 3)

TASK	% COMPLETE	DUE DATE	NOTES

CENTER FOR INNOVATION (SITE 4)

TASK	% COMPLETE	DUE DATE	NOTES
Elevator Upgrade	65%	June 2020	Underway

GHAZVINI CENTER FOR HEALTHCARE EDUCATION (SITE 5)

TASK	% COMPLETE	DUE DATE	NOTES
None to report			

WAKULLA ENVIRNOMENTAL INSTITUTE (SITE 6)

TASK	% COMPLETE	DUE DATE	NOTES
None to report			

FOUNDATION CLASSROOM RENOVATION SUMMARY

Renovated Classroom(s)	Cost to Date			
DH 205 - Classroom Renovations	\$	44,746.24		
EN 116 - Classroom Renovations	\$	58,008.03		
CH 137 - Classroom Renovations	\$	96,381.51		
CT 257 - Classroom Renovations	\$	90,756.01		
CH 245, 246, 247 & 248 - Classroom Renovations	\$	44,746.24		
CH 254, 255 & 256 - Classroom Renovations	\$	72,824.51		
CH 259, 258 & 257 - Classroom Renovations	\$	62,955.39		
CH 260, 261 & 262 - Classroom Renovations	\$	70,614.19		
HSS 111 - Classroom Renovations	\$	44,679.45		
SM 116 - Classroom Renovations	\$	59,675.36		
SM 129 - Classroom Renovations	\$	24,087.31		
TPP 130 - Classroom Renovations	\$	62,969.29		
TPP 205 - Classroom Renovations	\$	66,282.17		



May 18, 2020

MEMORANDUM

TO: Jim Murdaugh, Ph.D.

President

FROM: Barbara Wills, Ph.D.

Vice President for Administrative Services and Chief Business Officer

SUBJECT: Fund Analysis - April

Item Description

This item is to provide the Board a summary of the College's operating revenues and expenses as of 4/28/2020.

Overview and Background

As directed in the Florida Public Community College Accounting Manual, revenues from state appropriations, student tuition and fees, interest earned, and other contributions are recorded and monitored in the College's operating fund (fund 1). Expenditures for direct instruction expenses are also recorded in the operating fund.

In accordance with Florida Statutes (1011.01), the Board of Trustees must approve the College's operating fund budget each fiscal year. The College monitors the operating fund activity to ensure approved budget limits are maintained. Additionally, the Board has requested a report of all purchases over \$100,000, but less than \$325,000. The College made no purchases within the specified range during the month of April.

Past Actions by the Board

For information only, no Board action required.

Funding/ Financial Implications

The College continues to be in sound financial condition.

Recommended Action

For information only, no Board action required.

Tallahassee Community College Fund Analysis Unrestricted Current Fund As of April 28, 2020

REVENUE				Received		April	% of YTD
		Budgeted	Y	ear to Date		Revenues	Budget
	_				_		
Student Fees	\$	25,141,465		22,829,464	\$	1,216,315	91%
State Support		34,179,013		27,432,681	\$	3,348,165	80%
Federal Support		375,000		384,395	\$	22,574	103%
*Other Revenue		580,000		1,558,431	\$	68,150	269%
Non-Revenue Sources		1,567,691		-	\$	-	0%
TOTAL REVENUE	\$	61,843,169	\$	52,204,971	\$	4,655,204	84%
EXPENSES				Expended		April	% of YTD
		Budgeted	Y	ear to Date		Expenses	Expenses
PERSONNEL COSTS							
Administrative	\$	3,500,735	\$	2,939,759	\$	282,875	84%
Instructional		12,178,112		10,015,613	\$	966,523	82%
Non-Instructional		16,204,691		13,335,109	\$	1,328,210	82%
OPS		5,557,476		4,649,666	\$	417,622	84%
Personnel Benefits		10,702,155		8,135,533	\$	811,846	76%
TOTAL PERSONNEL COSTS	\$	48,143,169	\$	39,075,680	\$	3,807,076	81%
CURRENT EXPENSES							
Services	\$	4,843,864	\$	2,934,373	\$	246,327	61%
Material & Supplies		3,329,612		1,776,115	\$	147,210	53%
Other Current Charges		5,276,525		3,793,059	\$	767,027	72%
TOTAL CURRENT EXPENSES	\$	13,450,000	\$	8,503,547	\$	1,160,564	63%
CAPITAL OUTLAY	\$	250,000	\$	14,652	\$	-	6%
TOTAL EXPENSES	\$	61,843,169	\$	47,593,879	\$	4,967,640	77%



May 18, 2020

MEMORANDUM

TO: Jim Murdaugh, Ph.D.

President

FROM: Bret Ingerman, M.S.

Vice President for Information Technology

SUBJECT: Information Technology Plan for 2020-21

Item Description

This item requests that the District Board of Trustees approve the Information Technology Plan for FY 2020-21

Overview and Background

As requested by the District Board of Trustees, we present the Information Technology Plan for FY 2020-21 for your information and discussion. While it is unlikely that we will complete all of the projects that are listed, this does present the major technology needs, initiatives, and directions for the College as of this time. Due to the inherent nature of technology, items may move on and off the list as needs and technologies change and evolve.

Funding/Financial Implications

This is a yearly update on the information technology plans for the College for the upcoming fiscal year

Past Actions by the Board

None

Recommended Action

Approve the Information Technology Plan for FY 2020-21.



April 30, 2020

MEMORANDUM

Jim Murdaugh, President TO:

Bret Ingerman, Vice President for Information Technology **FROM:**

SUBJECT: Information Technology Plan for FY 2020-21

As we begin a new fiscal year, I wanted to outline for you the Information Technology Plan for the upcoming year.

- Continue to explore, procure and deploy appropriate technologies to support the academic and business continuity plans of the College as it relates to the coronavirus pandemic. Also explore, procure and deploy technologies that will support any changes to the academic and business operations of the College post-pandemic.
- Continue the process of replacing and/or upgrading the College's ERP, SIS and related systems (including but not limited to CRM, curriculum management, catalog management, degree audit, financial aid, advising, and other systems that either require change due to ERP conversion or whose change in conjunction with the ERP conversion will benefit the College
- Replace and/or upgrade aging wireless networking technology and associated components (including hardware and software and associated components).
- Replace, acquire and/or upgrade the technologies used for the College's public website, intranet, portal and internal collaboration sites.
- Continue to acquire software technologies that offer robust features and flexible, modern integration capabilities that can be used in conjunction with other College-owned technologies to develop creative solutions to meet institutional needs.
- Replace and/or upgrade aging end-user computing devices and associated hardware and software components (including but not limited to desktop computers, laptop computers, tablets, etc.)



- Explore and/or implement a robust centralized network and data security program including but not limited to physical and logical network security (hardware, software), intrusion detection and prevention (hardware and software), network access control (hardware and software), and data security policies and procedures (on premise, and cloud/hosted).
- Continue to enhance end-point protection, access controls, and data security (such as two-factor authentication, identity management tools, PII scanning tools, anti-virus software, mobile device management, etc.).
- Replace and/or upgrade aging classroom instructional technologies and associated hardware and software components
- Replace and/or upgrade aging networking equipment, servers, and associated technologies (including but not limited to Uninterruptible Power Supplies, data storage devices, backup devices, etc.) with an eye towards increasing redundancy of critical systems and a goal of increasing the use of virtualization and / or hosted and cloud technologies.
- Replace and/or upgrade the security systems in use at the College (including video cameras and related systems, dispatch software, door access, etc.).
- Replace and/or upgrade campus police department technologies including but not limited
 to database systems, reporting systems, records management, computer aided
 dispatching, evidence/property/incident/activity tracking, and case management systems
 along with any hardware, software, training, and/or maintenance needs that might be
 necessary to implement and support present and future needs and systems or integration
 and/or communication with other systems.
- Support technology needs and initiatives at all campus sites and locations.